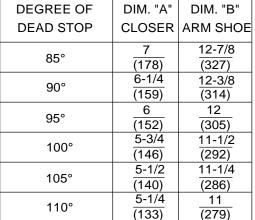
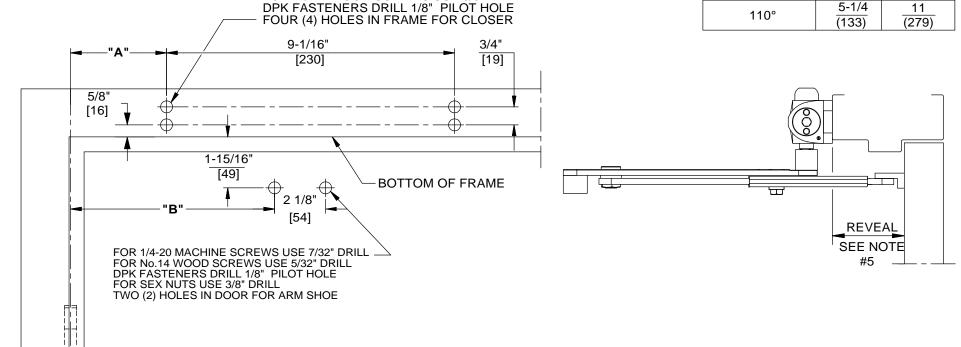
## NOTES:

- 1. DO NOT SCALE DRAWING.
- 2. DIMENSIONS ARE IN INCHES/(MM).
- 3. LEFT HAND DOOR SHOWN.
- 4. CAUTION: SEX NUTS ARE REQUIRED FOR ATTACHMENT OF COMPONENTS TO UNREINFORCED DOORS AND TO WOOD OR PLASTIC FACED COMPOSITE TYPE FIRE DOORS, UNLESS AN ALTERNATIVE METHOD IS IDENTIFIED IN THE INDIVIDUAL DOOR MANUFACTURER'S LISTINGS.
- 5. SEE CATALOG FOR REVEAL INFORMATION.
- 6. OPTIONAL DPK FASTENERS (DPK86) FOR STEEL DOOR & FRAME ONLY.





FOR 1/4-20 MACHINE SCREWS USE 7/32" DRILL & TAP

FOR No.14 WOOD SCREWS USE 5/32" DRILL

DOOR CLOSER MODELS: 7300 ISJ, ISJH TOP JAMB INSTALLATION (PUSH SIDE MOUNT) INTEGRA STOP ARM

OF HINGE OR PIVOT



DORMA Architectural Hardware Reamstown, PA 17567

NOTES:

1. DO NOT SCALE DRAWING.

2. DIMENSIONS ARE IN INCHES/(MM).

3. LEFT HAND DOOR SHOWN.

4. CAUTION: SEX NUTS ARE REQUIRED FOR ATTACHMENT OF COMPONENTS TO UNREINFORCED DOORS AND TO WOOD OR PLASTIC FACED COMPOSITE TYPE FIRE DOORS, UNLESS AN ALTERNATIVE METHOD IS IDENTIFIED IN THE INDIVIDUAL DOOR MANUFACTURER'S LISTINGS.

5. SEE CATALOG FOR REVEAL INFORMATION.

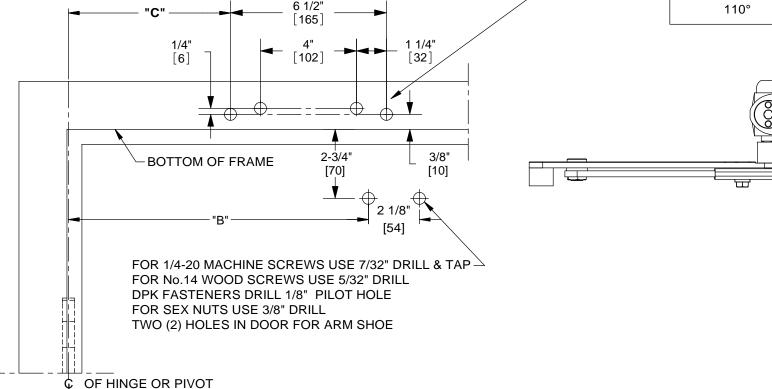
6. OPTIONAL DPK FASTENERS (DPK86) FOR STEEL DOOR & FRAME ONLY.

**DEGREE OF** DIM. "B" DIM. "C" **DEAD STOP** ARM SHOE PLATE 12-7/8 7-5/16 85° (327)(186)12-3/8 6-9/16 90° (314)(167)6-5/16 12 95° (305)(160)6-1/16 11-1/2 100° (292)(154)11-1/4 5-13/16 105° (286)(148)5-9/16 11 110° (279)(141)

REVEAL

SEE NOTE #5 \_\_

FOR 1/4-20 MACHINE SCREWS USE 7/32" DRILL & TAP FOR No.14 WOOD SCREWS USE 5/32" DRILL DPK FASTENERS DRILL 1/8" PILOT HOLE FOUR (4) HOLES IN FRAME FOR CLOSER—



DOOR CLOSER MODELS: 7300 ISJ, ISJH TOP JAMB INSTALLATION (PUSH SIDE MOUNT) INTEGRA STOP ARM WITH PLATES BP73, BP86, BP86FC



DORMA Architectural Hardware Reamstown, PA 17567

TMP No. 08280056 Page

Page 1 of 1

Rev. 12/07

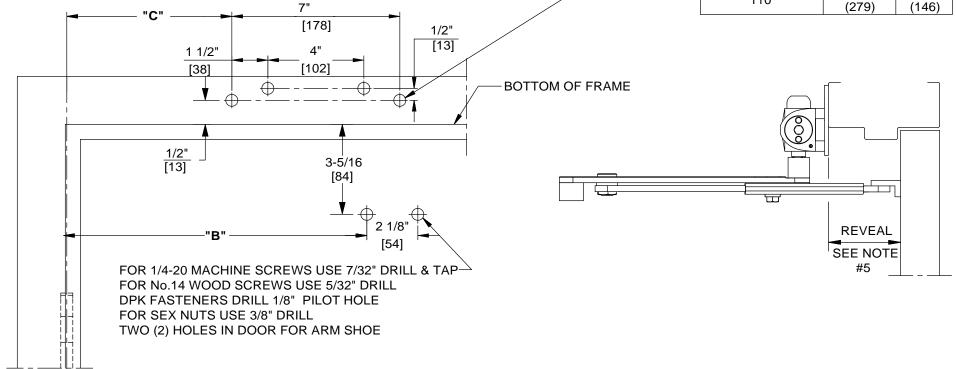
Always consult DORMA's web site for latest template at www.dorma-usa.com or call 1-800-523-8483.

## NOTES:

- 1. DO NOT SCALE DRAWING.
- 2. DIMENSIONS ARE IN INCHES/(MM).
- 3. LEFT HAND DOOR SHOWN.
- 4. CAUTION: SEX NUTS ARE REQUIRED FOR ATTACHMENT OF COMPONENTS TO UNREINFORCED DOORS AND TO WOOD OR PLASTIC FACED COMPOSITE TYPE FIRE DOORS, UNLESS AN ALTERNATIVE METHOD IS IDENTIFIED IN THE INDIVIDUAL DOOR MANUFACTURER'S LISTINGS.
- 5. SEE CATALOG FOR REVEAL INFORMATION.
- 6. OPTIONAL DPK FASTENERS (DPK86) FOR STEEL DOOR & FRAME ONLY.

FOR 1/4-20 MACHINE SCREWS USE 7/32" DRILL & TAP FOR No.14 WOOD SCREWS USE 5/32" DRILL DPK FASTENERS DRILL 1/8" PILOT HOLE FOUR (4) HOLES IN FRAME FOR CLOSER —

DEGREE OF DEAD STOP	DIM. "B" ARM SHOE	DIM. "C" PLATE
85°	12-7/8 (327)	7-1/2 (191)
90°	12-3/8 (314)	6-3/4 (171)
95°	12 (305)	6-1/2 (165)
100°	11-1/2 (292)	6-1/4 (159)
105°	11-1/4 (286)	6 (152)
110°	11 (279)	5-3/4 (146)



DOOR CLOSER MODELS: 7300 ISJ, ISJH TOP JAMB INSTALLATION (PUSH SIDE MOUNT) INTEGRA STOP ARM WITH PLATE DP73

OF HINGE OR PIVOT



DORMA Architectural Hardware Reamstown, PA 17567