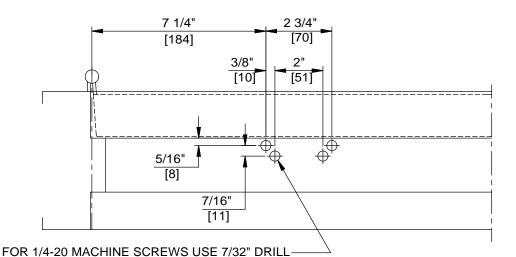
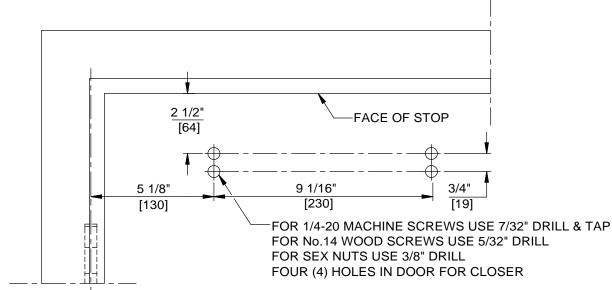
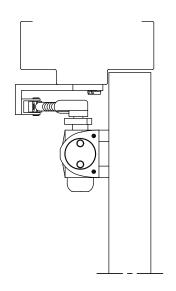
FOR No.14 WOOD SCREWS USE 5/32" DRILL FOUR (4) HOLES IN FRAME FOR PA BRACKET



## NOTES:

- 1. DO NOT SCALE DRAWING.
- 2. DIMENSIONS ARE IN INCHES/(MM).
- 3. LEFT HAND DOOR SHOWN.
- 4. CAUTION: SEX NUTS ARE REQUIRED FOR ATTACHMENT OF COMPONENTS TO UNREINFORCED DOORS AND TO WOOD OR PLASTIC FACED COMPOSITE TYPE FIRE DOORS, UNLESS AN ALTERNATIVE METHOD IS IDENTIFIED IN THE INDIVIDUAL DOOR MANUFACTURER'S LISTINGS.
- 5. MAX. OPENING IS 180°.



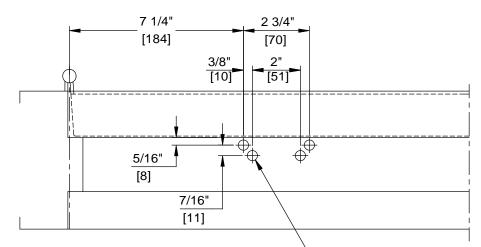


DOOR CLOSER MODELS: 7302 - 7305 ARNPP (NHO) PARALLEL ARM INSTALLATION (PUSH SIDE MOUNT)

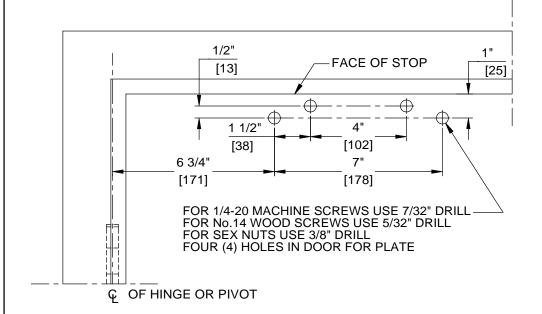
Ç OF HINGE OR PIVOT



DORMA Architectural Hardware Reamstown, PA 17567

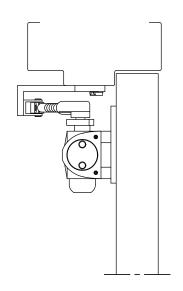


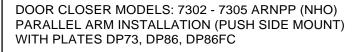
FOR 1/4-20 MACHINE SCREWS USE 7/32" DRILL-FOR No.14 WOOD SCREWS USE 5/32" DRILL FOUR (4) HOLES IN FRAME FOR PA BRACKET



## NOTES:

- 1. DO NOT SCALE DRAWING.
- 2. DIMENSIONS ARE IN INCHES/(MM).
- 3. LEFT HAND DOOR SHOWN.
- 4. CAUTION: SEX NUTS ARE REQUIRED FOR ATTACHMENT OF COMPONENTS TO UNREINFORCED DOORS AND TO WOOD OR PLASTIC FACED COMPOSITE TYPE FIRE DOORS, UNLESS AN ALTERNATIVE METHOD IS IDENTIFIED IN THE INDIVIDUAL DOOR MANUFACTURER'S LISTINGS.
- 5. MAX. OPENING IS 180°.







DORMA Architectural Hardware Reamstown, PA 17567