



EM Comfort

Standard Electromagnetic Locks

Standard Electromagnetic Locks

EM Comfort Line

Smart and Economic Security

EM Comfort Line (EMC) offers simple and economical locking solution for security access control systems. All locks are fail safe mode, meaning that in the case of power failure the doors will release ensuring effective emergency exit. Available in all standard holding force fulfilling the majority of security demands.

Benefits

- Easy installation with adjustable mounting plate
- · Low energy consumption
- · No residual magnetism via anti-residual device
- 200.000 test cycles
- Medium corrosion resistance: grade 2 according to EN1670 (salt spray tested to 48 hours)
- 2-year warranty
- RoHS and CE certification

Туре	Features					Door Type			
						Single-/ Doubleleaf doors	Outswing doors	Inswing doors	Glass doors
	Holding force	Installation	Voltage 12/24 V DC	Lock status sensor	LED green/red		L-bracket	L+Z bracket	U-bracket
EMC 400 AH	1179 N	Surface	•	•	-	Single	•	•	•
EMC 600 ALH	2668 N	Surface	•	•	•	Single	•	•	•
EMC 600 AM	2668 N	Mortise	•	•	-	Single	-	-	-
EMC 1200 ALH	5337 N	Surface	•	•	•	Single	•	•	_
EMC 600-2 ALH	2668 N x 2	Surface	•	•	•	Double	•	•	_
EMC 1200-2 ALH	5337 N x 2	Surface	•	•	•	Double	•	•	-

[•] yes - no

Note: The holding force on the door is dependent on the specific type of installation.

Article designations, abbreviations

The article designation indicates the holding force and the characteristics of the lock magnets, e.g. EMC 600 ALH = 600 lbf holding force (EMC 600-2 ALH = 2x 600 lbf holding force) with lock status sensor (A) and status LED (L), designed for surface mounting (H).

A = Lock Status Sensor

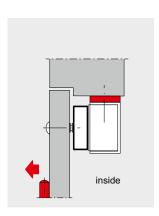
A bond sensor will initiate an LED to inform locally or report remotely of lock status (locked or unlocked).

L = LED

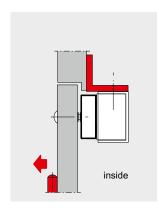
Red/ green LED indication of lock status (red= locked, green=unlocked)

H = Surface-mounted M = Mortise-mounted 2= double lock

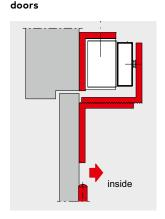
Regular installation



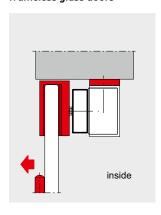
L-bracket for narrow door frame



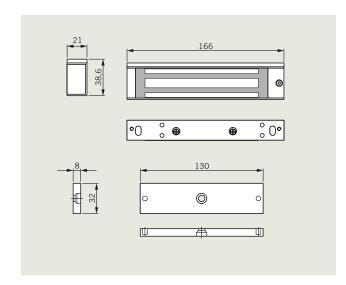
L+Z bracket for inswing



U-bracket for frameless glass doors



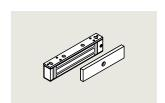
EMC 400 AH



Technical data	
Holding force	400 lbf (1779 N)
Installation	Surface-mounted
Magnet housing dimensions	166L x 38.6W x 21H mm
Armature plate dimensions	130L x 32W x 8H mm
Operation principle	Fail-safe (power to lock)
Power supply	12/ 24 V DC
Current	360 mA/ 180 mA
Lock status sensor	yes
LED indication LSS	no
Operation temperature	-20°C to 55°C
IP class	20
Certification	RoHS, CE
Warrenty	2 years
Application	Interior (light internal doors, glass doors, cabinets, drawers, etc.)

Spec		

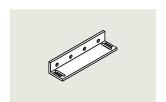




EMC 400 AH

Single surface-mounted electromagnetic lock with 400 lbf (1779 N) holding force, surface-mounted, with lock status sensor, anodized aluminium finish

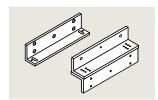
19860500



L-bracket 400

L-bracket for EMC 400 AH

19860520



L+Z bracket 400

L+Z bracket set for EMC 400 AH

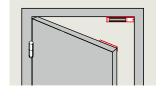
19860523

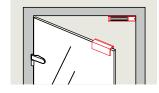


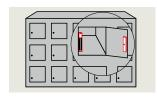
UBG-10/12 for EMC 400 AH

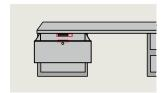
U-formed glass door bracket for fixing armature plate of EMC 400 AH on 10/12 mm thick glass doors

19860528

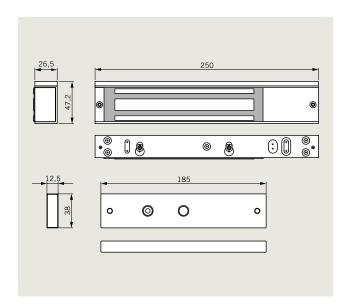








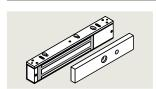
EMC 600 ALH



Technical data	
Holding force	600 lbf (2668 N)
Installation	Surface-mounted
Magnet housing dimensions	250L x 47.2W x 26.5H mm
Armature plate dimensions	185L x 38W x 12.5H mm
Operation principle	Fail-safe (power to lock)
Power supply	12/24 V DC
Current	500 mA/ 250 mA
Lock status sensor	yes
LED indication LSS	yes
Operation temperature	-20°C to 55°C
IP class	20
Certification	RoHS, CE
Warrenty	2 years
Application	Interior (glass doors, internal swing doors with access con- trol equipment which does not have to be resistant to heavy attacks)

_								
5	ne	CI	tic	ď	tıc	'n	tρ	vt.

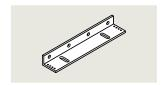




EMC 600 ALH

Single surface-mounted electromagnetic lock with 600 lbf (2668 N) holding force, surface-mounted, with lock status sensor and red/green LED indicator, anodized aluminium finish

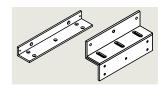
19860501



L-bracket 600

L-bracket for EMC 600 ALH and EMC 600-2 ALH

19860521



L+Z bracket 600

L+Z bracket for EMC 600 ALH and EMC 600-2 ALH

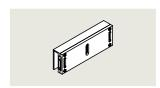
19860524



Armature plate holder 600

Armature plate holder for EMC 600 ALH and EMC 600-2 ALH

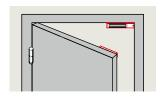
19860526

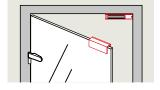


UBG-10/12 for EMC 600 AH

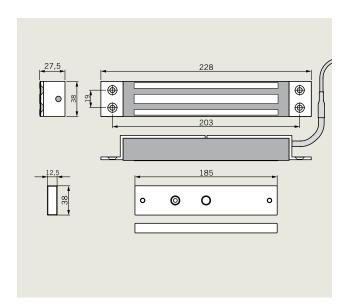
U-formed glass door bracket for fixing armature plate of EMC 600 AH on 10/12 mm thick glass doors

19860529





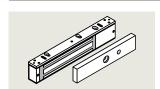
EMC 600 AM



Technical data	
Holding force	600 lbf (2668 N)
Installation	Mortise-mounted
Magnet housing dimensions	228L x 38W x 27.5H mm
Armature plate dimensions	185L x 38W x 12.5H mm
Operation principle	Fail-safe (power to lock)
Power supply	12/24 V DC
Current	500 mA/ 250 mA
Lock status sensor	yes
LED indication LSS	no
Operation temperature	-20°C to 55°C
IP class	20
Certification	RoHS, CE
Warrenty	2 years
Applicaton	Interior (sliding doors, inter- nal swing doors with access control equipment which does not have to be resistant to heavy attacks)

Specification text

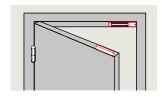
Order No.

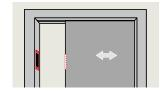


EMC 600 AM

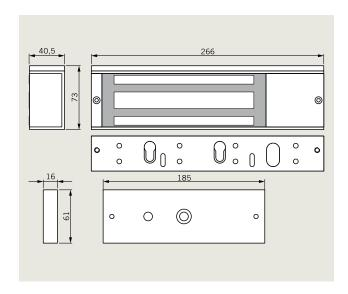
Single mortise-mounted electromagnetic lock with 600 lbf (2668 N) holding force, mortise-mounted, with lock status sensor

19860502





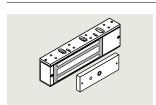
EMC 1200 ALH



Technical data	
Holding force	1200 lbf (5338 N)
Installation	Surface-mounted
Magnet housing dimensions	266L x 73W x 40.5H mm
Armature plate dimensions	185L x 61W x 16H mm
Operation principle	Fail-safe (power to lock)
Power supply	12/24 V DC
Current	500 mA/ 250 mA
Lock status sensor	yes
LED indication LSS	yes
Operation temperature	-20°C to 55°C
IP class	20
Certification	RoHS, CE
Warrenty	2 years
Applicaton	Interior (high resistant swing doors, entry doors fitted with high security access control systems)

_				
Spe	CIT	icati	on te	ext

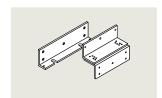




EMC 1200 ALH

Single surface-mounted electromagnetic lock with 1200 lbf (5338 N) holding force, surface-mounted, with lock status sensor and red/green LED indicator, anodized aluminium finish

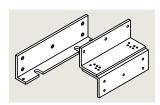
19860504



L-bracket 1200

L-bracket for EMC 1200 ALH and EMC 1200-2 ALH

19860522



L+Z bracket 1200

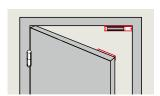
L+Z bracket for EMC 1200 ALH and EMC 1200-2 ALH

19860525

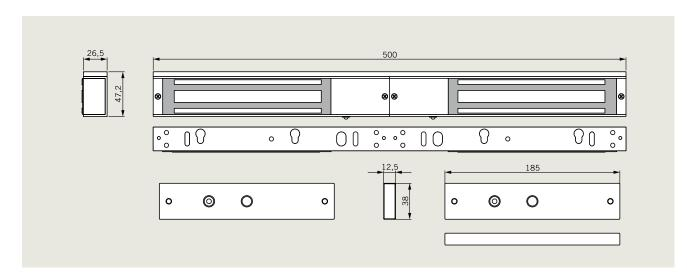


Armature plate holder 1200

Armature plate holder for EMC 1200 ALH and EMC 1200-2 ALH 19860527

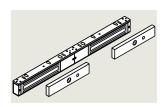


EMC 600-2 ALH



Technical data				
Holding force	600 lbf (2668 N) x 2	LED indication LSS	yes (each magnet)	
Installation	Surface-mounted	Operation temperature	-20°C to 55°C	
Magnet housing dimensions	500L x 47.2W x 26.5H mm	IP class	20	
Armature plate dimensions	185L x 38W x 12.5H mm x2	Certification	RoHS, CE	
Operation principle	Fail-safe (power to lock)	Warrenty	2 years	
Power supply	12/24 V DC		Interior (double-leaf internal	
Current 500 mA/ 250 mA (each magnet)		_	swing doors with access control equipment which does not have	
Lock status sensor	ves (each magnet)	_	to be resistant to heavy attacks)	

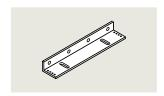
Specification text Order No.



EMC 600-2 ALH

Double surface-mounted electromagnetic lock with 600 lbf (2668 N) holding force per magnet, surface-mounted, with lock status sensor and red/green LED indicator, anodized aluminium

19860503



L-bracket 600

L-bracket for EMC 600 ALH and EMC 600-2 ALH

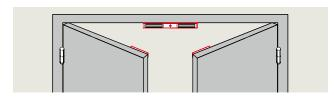
19860521



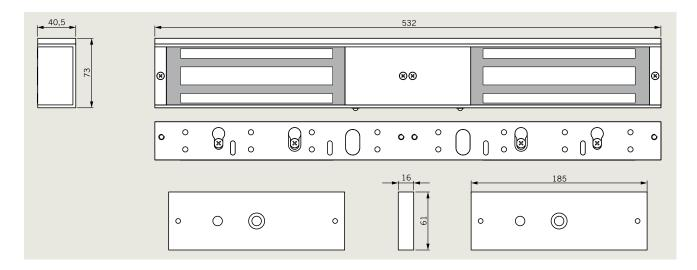
Armature plate holder 600

Armature plate holder for EMC 600 ALH and EMC 600-2 ALH

19860526

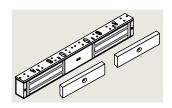


EMC 1200-2 ALH



Technical data			
Holding force	1200 lbf (5338 N) x 2	LED indication LSS	yes (each magnet)
Installation	Surface-mounted	Operation temperature	-20°C to 55°C
Magnet housing dimensions	532L x 73W x 40.5H mm	IP class	20
Armature plate dimensions	185L x 61W x 16H mm x2	Certification	RoHS, CE
Operation principle	Fail-safe (power to lock)		Interior (for double-leaf
Power supply	12/24 V DC		high resistant swing doors,
Current	500 mA/ 250 mA (each		entry doors fitted with high
	magnet)		security access control
Lock status sensor	yes (each magnet)		systems

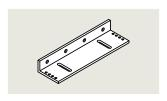
Specification text Order No.



EMC 1200-2 ALH

Double surface-mounted electromagnetic lock with 1200 lbf (5338 N) holding force per magnet, surface-mounted, with lock status sensor and red/green LED indicator, anodized

19860505



L-bracket 1200

L-bracket for EMC 1200 ALH and EMC 1200-2 ALH

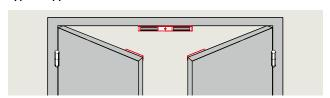
19860522

19860527



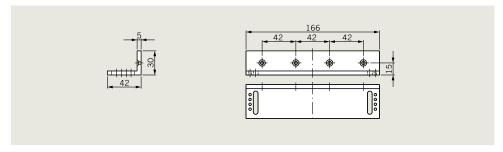
Armature plate holder 1200

Armature plate holder for EMC 1200 ALH and EMC 1200-2 ALH

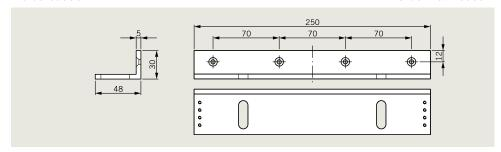


Accessories

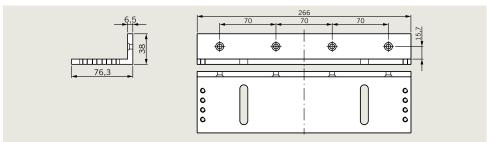
L-bracket 400 Order No. 19860520



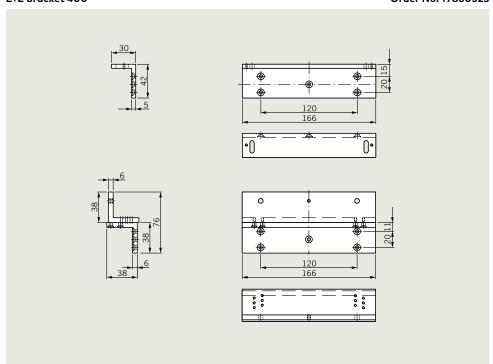
L-bracket 600 Order No. 19860521



L-bracket 1200 Order No. 19860522

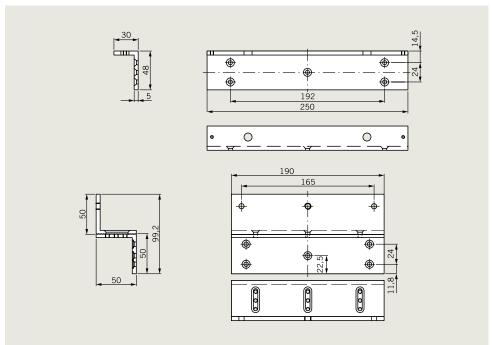


L+Z bracket 400 Order No. 19860523

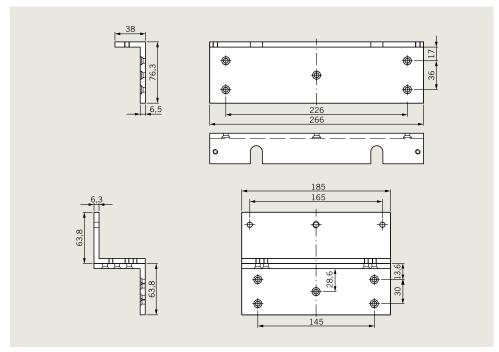


Accessories





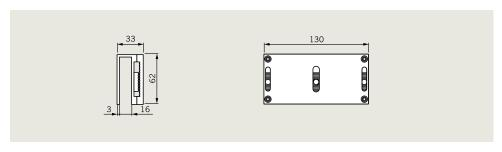
L+Z bracket 1200 Order No. 19860527



UBG 10/12 for EMC 400

Glass door bracket

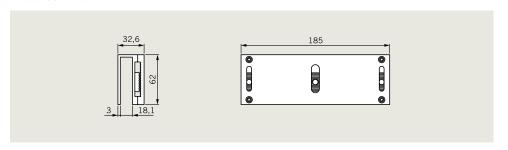
Order No. 19860528



UBG 10/12 for EMC 600

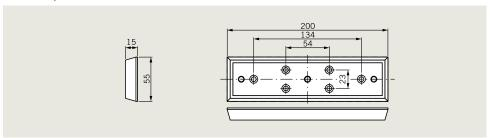
Glass door bracket

Order No. 19860529



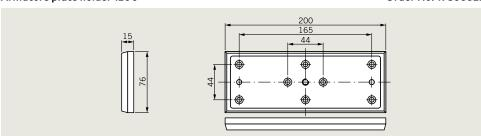
Armature plate holder 600

Order No. 19860526



Armature plate holder 1200

Order No. 19860527





Door Hardware



Electronic Access & Data



Mechanical Key Systems



Lodging Systems



Entrance Systems



Interior Glass Systems



Safe Locks



Service

dormakaba International Holding AG Hofwisenstrasse 24

CH-8153 Rümlang T +41 44 818 90 11 info@dormakaba.com www.dormakaba.com