

Floor Spring

COMPACT AND RELIABLE SOLUTION FOR STANDARD DOORS

The smallest floor spring from DORMA, BTS 60TT is developed and made by DORMA as an economic solution for standard, light use double action doors with a width up to 950mm or a maximum door weight of 85kg. Embodying DORMA **TwinTec** technology and SafeForce valve,

BTS 60TT provides a good balance of compact size, strong closing force and enhanced safety. BTS 60TT is available with various accessories options for

glass doors, profile doors and timber doors.

Technical Data		BTS 60TT
Spring strength	Size	3
Standard doors ¹⁾²⁾	≤ 950mm	•
Max. door weight in kg		85
Closing speed variable by valve adjustment	120° - 20° 120° - 0°	٠
Hold-open point	90°	0
Weight in kg approx.		3.4
Dimension in mm	Length	221
	Width	90
	Height	50

• Yes O Option

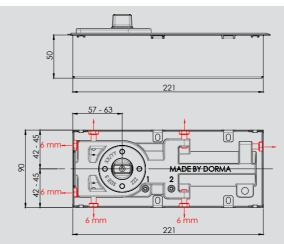
¹⁾ For applications involving particularly high or heavy doors, and doors

which have to close against wind or draught conditions the, next larger

closer size or the DORMA BTS 80 should be selected.

²⁾ Max. opening 120°. Door stop necessary for doors which can open further than 120°.

Measurements



BENEFITS

Compact size: less work, more savings

BTS 60TT is the smallest floor spring from DORMA which measures only 221mm x 90mm x 50mm. It saves your time and labor costs, as less flooring work on site is required. It also saves transportation and warehousing costs, as now you can store more with less space.

TwinTec: more power with smaller body

TwinTec technology is an innovation from DORMA that enables a stronger closing power with a smaller body. Its dual piston design provides a strong closing force for up to 950mm door width or 85kg door weight.

SafeForce: reduced risk of injuries

SafeForce is a safety valve that reduces risk of injuries caused by glass breakage when door is closed by strong wind or sudden slamming. Like the airbag of automobiles, SafeForce valve provides extra safety protection from accidental closing forces.

Assurance of DORMA quality:

BTS 60TT is developed and manufactured by DORMA. This size 3 floor spring stands stringent test for consistent performance.





How small is BTS 60TT compared to others?

BTS 60TT is the smallest floor spring from DORMA. Its length is equivalent to 2.6 business cards.

What is TwinTec technology?

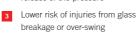
TwinTec is the DORMA dual-piston design for BTS 60TT floor spring to provide a strong and reliable closing force with a compact body.

How does SafeForce Work?

- 1 Accidental closing by strong wind or
- SafeForce valve provides a safe ease of the pressure
- Lower risk of injuries from glass







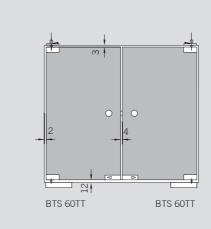
Solution for frameless glass door

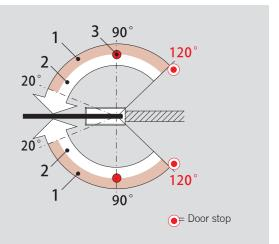
With GD patch fittings

- for 12mm toughened glass
- for door weight up to 85kg only for 65mm pivot point

Finish:

satin stainless steel





Standard and optional functions

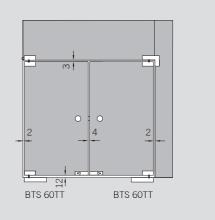
Closing ranges

The floor spring has two controlled closing ranges: Valve 1: 120° - 20° Valve 2: 120° - 0°

Hold-open

With the hold-open integrated, the door can be held at an angle of 90°.

- 1. First adjusting closing range (120° - 20°)
- 2. Second adjusting closing range (120° - 0°)
- 3. Hold open at 90° (for hold-option version only)



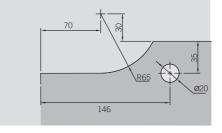
Glass preparation

GD PT10

GD PT20

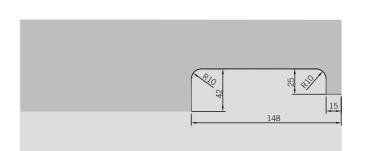
top patch fitting

bottom patch fitting



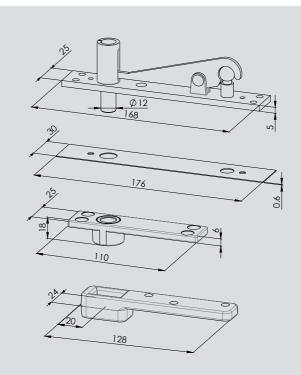
GD PT30 over panel patch fitting

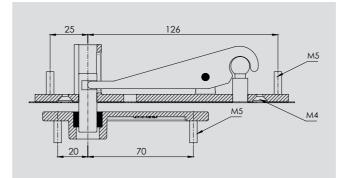
fitting



Solution for timber and profile door

With door strap and top center



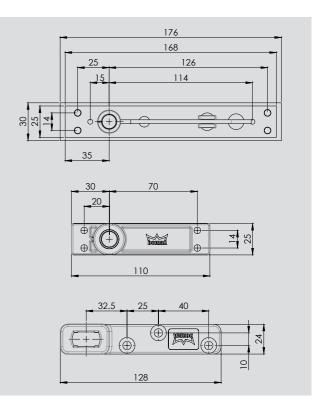


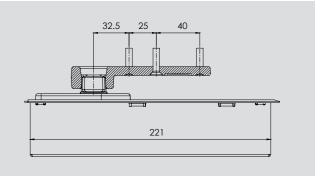
BTS 60TT Range of equipment

Description		
BTS 60TT (Size3 HO) + Door strap & Top center		
BTS 60TT (Size3 H0) + GD PT10/PT20/PT24 (SSS)		
BTS 60TT (Size3 HO) + GD PT10/PT20/PT24/US10 (SSS)		
BTS 60TT (Size3 NHO) + Door strap & Top center		
BTS 60TT (Size3 NHO) + GD PT10/PT20/PT24 (SSS)		
BTS 60TT (Size3 NHO) + GD PT10/PT20/PT24/US10 (SSS)		
GD PT30 (SSS, for 12mm glass)		
GD PT40 (SSS, for 12mm glass)		
HO = Hold Open; NHO = Non Hold Open; SSS = Satin Stainless Steel		

GD PT40 over panel and sidelight patch

GD US10 corner lock





Article No.
5021122
5021123
5021124
5521122
5521123
5521124
6817170
6817171



DORMA Door Controls Company Limited Room 701, 7/F Technology Plaza, 651 King's Road, North Point Hong Kong Tel : +852 2503 4632 Fax : +852 2887 5370 www.dorma.com/hk

DORMA Far East Pte. Ltd Singapore 31 Gul Lane Singapore 629425 Tel : +65 6268 7633 Fax : +65 6265 7995 +65 6459 0137

www.dorma.com/sg Co. Reg. No. 1981-03135-W PT DORMA Far East Indonesia Tel: +62 21 2930 3762 Fax: +62 21 2930 3763

DORMA Far East Sdn. Bhd. Malaysia/Brunei Tel : +603 7665 1683 Fax : +603 7665 1680

DORMA Far East (Thailand) Ltd. Thailand/Cambodia/Laos/ Myanmar

Tel : +66 2 236 4994/5/6 Fax: +66 2 236 4997 Taiwan Tel : +886 2 2709 6611 Fax : +886 2 2709 9911

Vietnam Tel : +84 8 62 888 748 Fax : +84 8 62 888 701

DORMA Korea Inc. Tel : +82 31 776 0051 Fax : +82 31 776 0054

DORMA Philippines Corp. Tel : +63 2 893 4078 Fax : +63 2 845 1108

