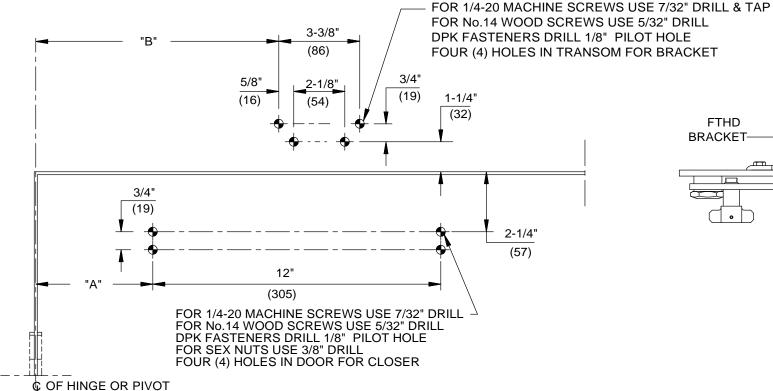
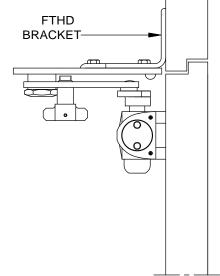
NOTES:

- 1. DO NOT SCALE DRAWING.
- 2. DIMENSIONS ARE IN INCHES/(MM).
- 3. LEFT HAND DOOR SHOWN.
- 4. CAUTION: SEX NUTS ARE REQUIRED FOR ATTACHMENT OF COMPONENTS TO UNREINFORCED DOORS AND TO WOOD OR PLASTIC FACED COMPOSITE TYPE FIRE DOORS, UNLESS AN ALTERNATIVE METHOD IS IDENTIFIED IN THE INDIVIDUAL DOOR MANUFACTURER'S LISTINGS.
- 5. MINIMUM DOOR WIDTH 26"
- 6. TEMPLATING BASED ON 4-1/2" x 2-1/2" BUTT HINGES.
- 7. DPK FASTENERS (DPK86) FOR STEEL DOOR & FRAME ONLY.

ANGLE OF OPENING HOLD OPEN	DIM. "A" CLOSER	DIM. "B" FTHD BRACKET
TO 100° H.O. 90°	4-7/8 (124)	10-1/8 (257)
TO 180° H.O. 123°	$\frac{1-1/4}{(32)}$	6-1/2 (165)



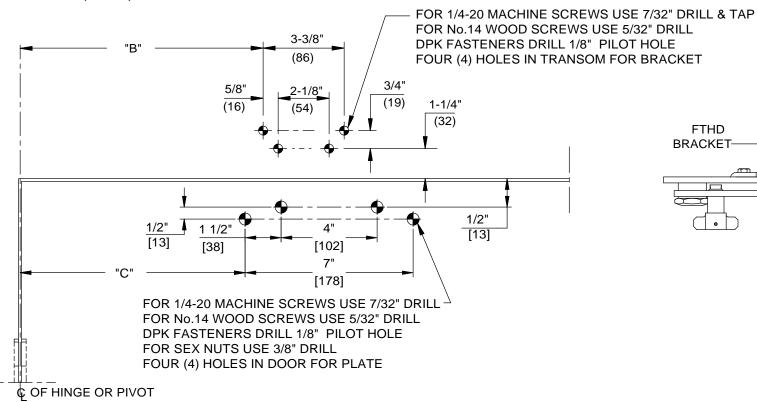


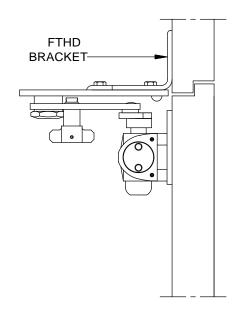


NOTES:

- 1. DO NOT SCALE DRAWING.
- 2. DIMENSIONS ARE IN INCHES/(MM).
- 3. LEFT HAND DOOR SHOWN.
- 4. CAUTION: SEX NUTS ARE REQUIRED FOR ATTACHMENT OF COMPONENTS TO UNREINFORCED DOORS AND TO WOOD OR PLASTIC FACED COMPOSITE TYPE FIRE DOORS, UNLESS AN ALTERNATIVE METHOD IS IDENTIFIED IN THE INDIVIDUAL DOOR MANUFACTURER'S LISTINGS.
- 5. MINIMUM DOOR WIDTH 26"
- 6. TEMPLATING BASED ON 4-1/2" x 2-1/2" BUTT HINGES.
- 7. DPK FASTENERS (DPK86) FOR STEEL DOOR & FRAME ONLY.

ANGLE OF OPENING HOLD OPEN	DIM. "C" PLATE	DIM. "B" FTHD BRACKET
TO 100°	9-3/8	10-1/8
H.O. 90°	(238)	(257)
TO 180°	5-3/4	6-1/2
H.O. 123°	(146)	(165)





DOOR CLOSER MODELS: 8616 SPA, SPAT, SPAK, x FTHD SUPER PARALLEL ARM FLUSH TRANSOM INSTALLATION (PUSH SIDE MOUNT) WITH PLATES DP86, DP86FC



DORMA Architectural Hardware Reamstown, PA 17567