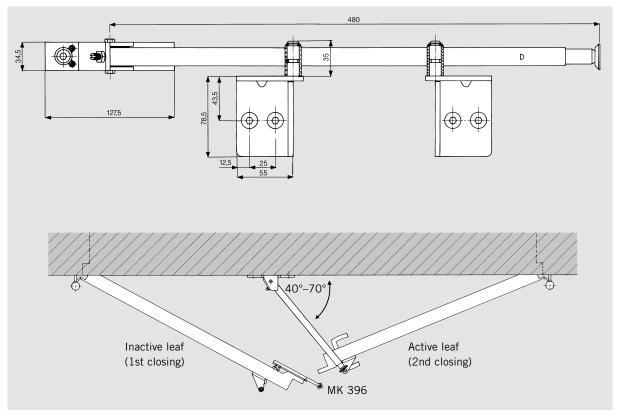


DORMA SR 390 door co-ordinator, surface-installed



The DORMA SR 390 is a thoroughly proven, purely mechanical door co-ordinator for pairs of doors with rebated meeting stiles.

It is fixed to the door frame as a surface unit and is nonhanded.

The DORMA SR 390 ensures the correct sequence of door closing.

Certified to ISO 9001.

F Approval certification

The DORMA SR 390 is approved by the State Material Testing Authority, Dortmund, in accordance with EN 1158 and carry the **< €** conformity mark.

It may be used in combination with fire doors for which a corresponding approval certificate has been obtained.

Specification text

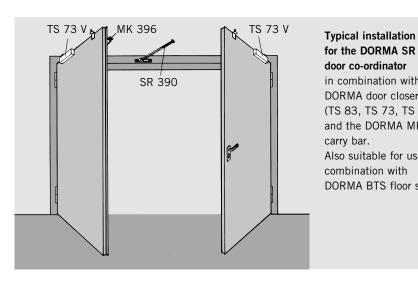
Door co-ordinator, nonhanded, for frame fixing, with integral telescopic shock absorber and adjusting screws for tolerance compensation when installed, including fixing bracket and installation accessories.

Officially approved by the Institute for Building Technology, Berlin, for use with fire doors.

Surface finish

 $\hfill\Box$ zinc-plated for steel doors □ zinc-plated and silverplated for timber doors

Make: DORMA SR 390

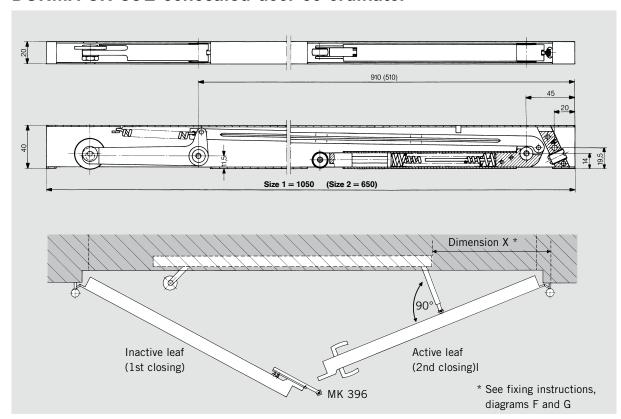


for the DORMA SR 390 door co-ordinator in combination with a DORMA door closer (TS 83, TS 73, TS 59) and the DORMA MK 396

carry bar. Also suitable for use in combination with DORMA BTS floor springs.

2 SR,GB

DORMA SR 392 concealed door co-ordinator



The DORMA SR 392 is a coordinator for pairs of doors with rebated meeting stiles. It is installed so that it is

concealed either in the lintel or below the door frame. It is non-handed and is suitable for combinations of unequal door leaves.

The correct closing sequence

of the door leaves is always ensured by the holding arm (active leaf) and the release roller (inactive leaf).

Certified to ISO 9001.

F Approval certification

The DORMA SR 392 is approved by the State Material Testing Authority, Dortmund, in accordance with EN 1158 and carry the **C** € conformity mark.

It may be used in combination with fire doors for which a corresponding approval certificate has been obtained.

Specification text

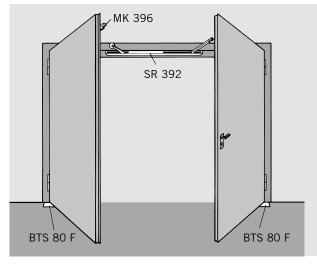
Concealed non-handed door co-ordinator with integral telescopic shock-absorber, screw for adjusting the holding arm and adjusting eccentric-mounted release roller.

Officially approved by the Institute for Building Technology, Berlin, in conjunction with fire doors.

Surface finish

- ☐ Size 1 zinc-plated, length 1050 mm (door leaf width greater than 800 mm)
- ☐ Size 2 zinc-plated, length 650 mm (door leaf width less than 800 mm)

Make: DORMA SR 392



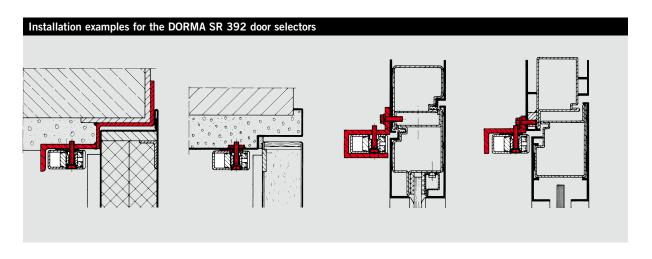
Typical installation for the DORMA SR 392 door co-ordinator

in combination with a DORMA BTS 80 F floor spring and a DORMA MK 396 carry bar. Combination with DORMA door closers (TS 83, TS 73, TS 59) also possible.

For installation variations and sizes, see page 4

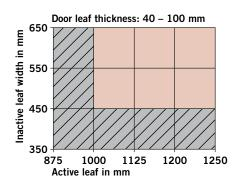
SR, GB



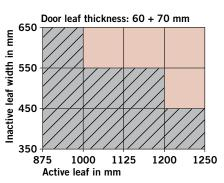


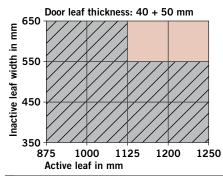
Determining the co-ordinator sizes for different door leaf widths

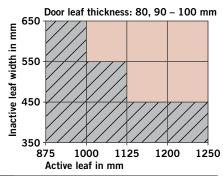










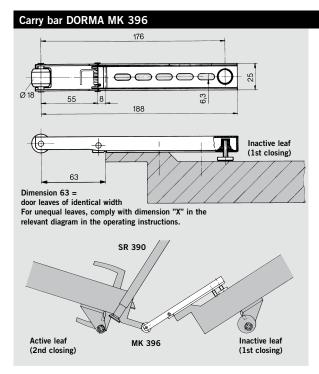


Size 1 = 1050 mm long

Size 2 = 650 mm long

If choice is exactly between 1 and 2 choose 2.





DORMA MK 396 carry bar for double doors in combination with DORMA door co-ordinators.

If a double door is opened at the inactive leaf, the carry bar mounted on that leaf opens the active leaf far enough for the holding arm of the co-ordinator to ensure the correct closing sequence of the doors.

SR, GB 5

DORMA



Door Control



Automatic



Glass Fittings and Accessories



Security/Time and Access (STA)



Movable Walls

Door Control Division worldwide

Central Europe

DORMA GmbH + Co. KG DORMA Platz 1 D-58256 Ennepetal Tel. +49 2333 793-0 Fax +49 2333 793-495

Australasia

DORMA Door Controls Pty. Ltd. 46-52, Abbott Road Hallam/Victoria 3803 Australia Tel. +61 3979 63555 Fax +61 3979 63955

China/Hong Kong DORMA Door Controls (Suzhou) Co. Ltd. No. 9, Hong Feng Road Suzhou Singapore Industrial Park Suzhou, 215021 P.R. of China Tel. +86 512 67612481 Fax +86 512 67614582

DORMA Door Controls Pte. Ltd.

Room 701, Technology Plaza 651 King's Road North Point Hong Kong Tel. +852 25034632 Fax +852 28875370

Emerging Markets DORMA GmbH + Co. KG DORMA Platz 1 D-58256 Ennepetal Tel. +49 2333 793-0 Fax +49 2333 793-495

DORMA Door Controls (Pty.) Ltd. Kings Court 4A Mineral Crescent ZA-2000 Crown/Gauteng South Africa Tel. +27 11 8300280 Fax +27 11 8300291

Far East

DORMA Far East Pte. Ltd. No. 31 Gul Lane Singapore 629425 Tel. +65 6268 7633 Fax +65 6265 7995

DORMA France S.A.S. Europarc 42, rue Eugène Dupuis F-94046 Créteil Tel. +33 1 41942400 Fax +33 1 41942401

DORMA Gulf Door Controls FZE Jebel Ali Free Zone South Plot No. S 20135 Road No. SW 301 G P.O. Box 17268 Dubai - United Arab Emirates Tel. +971 4 8020400 Fax +971 4 8869100/8869101

North America

DORMA Architectural Hardware DORMA Drive, Drawer AC Reamstown, PA 17567-0411 Tel. +1 800 5238483 Fax +1 800 2749724

Scanbalt

DORMA Sverige AB F O Petersons Gata 24 SE-421 31 Västra Frölunda Tel. +46 31 289520 Fax +46 31 281739

South America

DORMA Sistemas de Controles para Portas Ltda. Av. Piracema, 1400 Centro Empresarial Tambore CEP 06400-933 Barueri/ São Paulo, Brasil Tel. +55 11 46899280 Fax +55 11 46899215

South-East Europe DORMA AUSTRIA GmbH

Pebering Strass 22 A-5301 Eugendorf Tel. +43 6225 284880 Fax +43 6225 28491

South Europe DORMA Italiana S.r.l.

Via. Canova 44/46 I-20035 Lissone (MI) Tel. +39 039 244031 Fax +39 039 24403310

DORMA Ibérica, S.A. Camino San Martin de la Vega, 4 E-28500 Arganda del Rey

(Madrid) Tel. +34 91 8757850 Fax +34 91 8757881

UK/Ireland

DORMA UK Ltd. Wilbury Way Hitchin GB-Hertfordshire SG4 OAB Great Britain Tel. +44 1462 477600 Fax +44 1462 477601