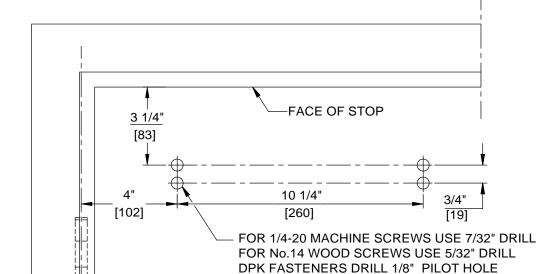


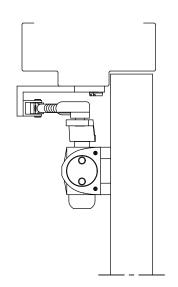
NOTES:

- 1. DO NOT SCALE DRAWING.
- 2. DIMENSIONS ARE IN INCHES/(MM).
- 3. LEFT HAND DOOR SHOWN.
- 4. CAUTION: SEX NUTS ARE REQUIRED FOR ATTACHMENT OF COMPONENTS TO UNREINFORCED DOORS AND TO WOOD OR PLASTIC FACED COMPOSITE TYPE FIRE DOORS, UNLESS AN ALTERNATIVE METHOD IS IDENTIFIED IN THE INDIVIDUAL DOOR MANUFACTURER'S LISTINGS.
- 5. MAX. OPENING IS 180°.
- 6. OPTIONAL DPK FASTENERS (DPK86) FOR STEEL DOOR & FRAME ONLY.



FOR SEX NUTS USE 3/8" DRILL

FOUR (4) HOLES IN DOOR FOR CLOSER



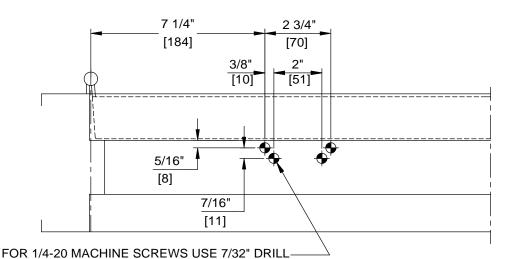
DOOR CLOSER MODELS: 7414, 7436 ARP (NHO)
PARALLEL ARM INSTALLATION (PUSH SIDE MOUNT)

OF HINGE OR PIVOT

DPK FASTENERS DRILL 1/8" PILOT HOLE FOUR (4) HOLES IN FRAME FOR PA BRACKET

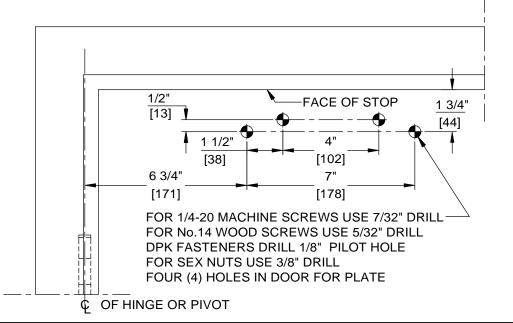


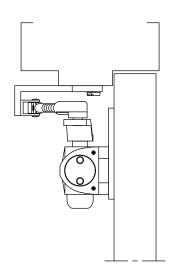
DORMA Architectural Hardware Reamstown, PA 17567



NOTES:

- 1. DO NOT SCALE DRAWING.
- 2. DIMENSIONS ARE IN INCHES/(MM).
- 3. LEFT HAND DOOR SHOWN.
- 4. CAUTION: SEX NUTS ARE REQUIRED FOR ATTACHMENT OF COMPONENTS TO UNREINFORCED DOORS AND TO WOOD OR PLASTIC FACED COMPOSITE TYPE FIRE DOORS, UNLESS AN ALTERNATIVE METHOD IS IDENTIFIED IN THE INDIVIDUAL DOOR MANUFACTURER'S LISTINGS.
- 5. MAX. OPENING IS 180°.
- 6. OPTIONAL DPK FASTENERS (DPK86) FOR STEEL DOOR & FRAME ONLY.





DOOR CLOSER MODELS: 7414, 7436 ARP (NHO)
PARALLEL ARM INSTALLATION (PUSH SIDE MOUNT)
WITH PLATES DP74, DP86, DP86FC

FOR No.14 WOOD SCREWS USE 5/32" DRILL DPK FASTENERS DRILL 1/8" PILOT HOLE FOUR (4) HOLES IN FRAME FOR PA BRACKET



DORMA Architectural Hardware Reamstown, PA 17567