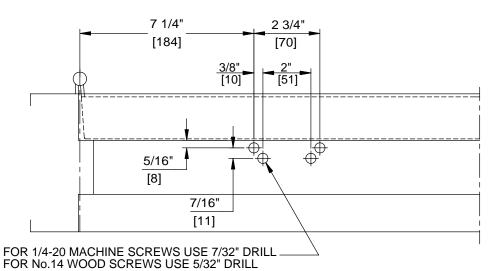
DPK FASTENERS DRILL 1/8" PILOT HOLE FOUR (4) HOLES IN FRAME FOR PA BRACKET

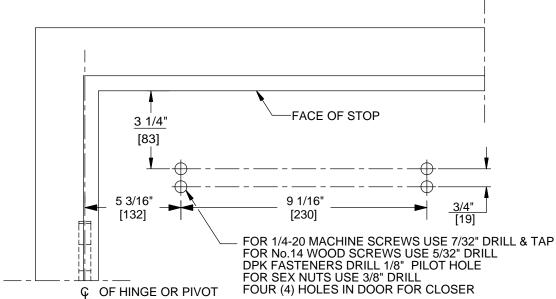
Rev. 10/06

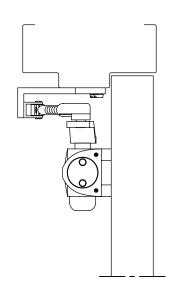
Always consult DORMA's web site for latest template at www.dorma-usa.com or call 1-800-523-8483.



NOTES:

- 1. DO NOT SCALE DRAWING.
- 2. DIMENSIONS ARE IN INCHES/(MM).
- 3. LEFT HAND DOOR SHOWN.
- 4. CAUTION: SEX NUTS ARE REQUIRED FOR ATTACHMENT OF COMPONENTS TO UNREINFORCED DOORS AND TO WOOD OR PLASTIC FACED COMPOSITE TYPE FIRE DOORS, UNLESS AN ALTERNATIVE METHOD IS IDENTIFIED IN THE INDIVIDUAL DOOR MANUFACTURER'S LISTINGS.
- 5. MAX. OPENING IS 180°.
- 6. OPTIONAL DPK FASTENERS (DPK86) FOR STEEL DOOR & FRAME ONLY.

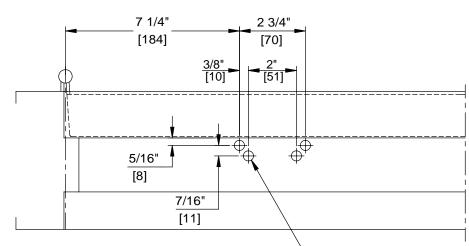




DOOR CLOSER MODELS: 7200/7300 A08P PARALLEL ARM INSTALLATION (PUSH SIDE MOUNT)



DORMA Architectural Hardware Reamstown, PA 17567



FOR 1/4-20 MACHINE SCREWS USE 7/32" DRILL FOR No.14 WOOD SCREWS USE 5/32" DRILL DPK FASTENERS DRILL 1/8" PILOT HOLE FOUR (4) HOLES IN FRAME FOR PA BRACKET

1/2" FACE OF STOP 1 3/4" [13] [44] 1 1/2" 4" [38] [102] 6 3/4" 7" [178] [171] FOR 1/4-20 MACHINE SCREWS USE 7/32" DRILL & TAP FOR No.14 WOOD SCREWS USE 5/32" DRILL DPK FASTENERS DRILL 1/8" PILOT HOLE FOR SEX NUTS USE 3/8" DRILL FOUR (4) HOLES IN DOOR FOR PLATE OF HINGE OR PIVOT

NOTES:

- 1. DO NOT SCALE DRAWING.
- 2. DIMENSIONS ARE IN INCHES/(MM).
- 3. LEFT HAND DOOR SHOWN.
- 4. CAUTION: SEX NUTS ARE REQUIRED FOR ATTACHMENT OF COMPONENTS TO UNREINFORCED DOORS AND TO WOOD OR PLASTIC FACED COMPOSITE TYPE FIRE DOORS, UNLESS AN ALTERNATIVE METHOD IS IDENTIFIED IN THE INDIVIDUAL DOOR MANUFACTURER'S LISTINGS.
- 5. MAX. OPENING IS 180°.
- 6. OPTIONAL DPK FASTENERS (DPK86) FOR STEEL DOOR & FRAME ONLY.

