

Grade 2 Interconnected Locksets

## J300 SERIES GRADE 2 INTERCONNECTED LOCKSETS

\_\_\_



The J300 is an ANSI/BHMA certified Grade 2 interconnected lockset geared for light-duty, commercial applications where single motion egress is required.

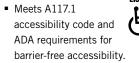
The J300 features a 2-1/2" diameter rose and is suited for multifamily apartment units, condominiums, hotels, assisted living, and other commercial facilities of a light duty type.

### **Features**

- Concealed fasteners on outside rose.
- Fits door with 4" and 5-1/2" hole centers.
- Door thickness range from 1-3/8"-1-3/4".
- 1/2" throw latch. Available backsets: 2-3/8" or 2-3/4".
   Please specify when ordering.
- 2-1/2" diameter rose.
- Non-handed for easy installation (LS lever is handed).

### Certification

- ANSI/BHMA A156.2 Grade 2 certified.
- UL listed 3 hour fire rated.



 Single motion egress meets life safety code requirements.

### **Finishes**

- 605 (Bright Brass)
- 613 (Dark Bronze)
- 619 (Satin Nickel)
- 626 (Satin Chrome)

### Lever Styles

■ LR, LC, LG, LS

### **Recommended Applications**

- Apartments
- Assisted Living
- Condominiums
- Other Multifamily Housing

### Warranty

For details, refer to **DORMA Limited Warranty** on our website at go.dorma.com/terms.

DORMA USA quality and environmental management systems in Reamstown, PA and Steeleville, IL are certified to ISO 9001:2008 and ISO 14001:2004.





Ī

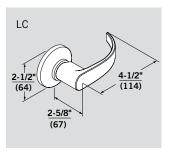
# Finish Availability Chart 626 613 619 605 LR • • • LC • • • LG • • • LS • • •

# TRIM OPTIONS

Lever Designs

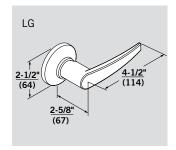


LC Lever



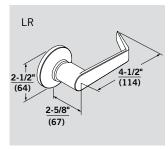


LG Lever



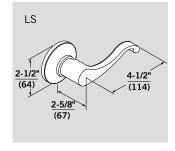


LR Lever

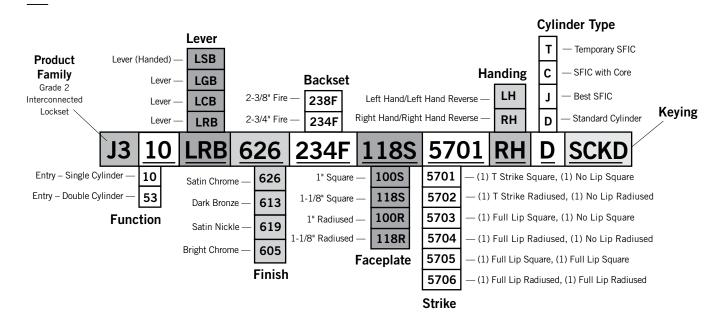




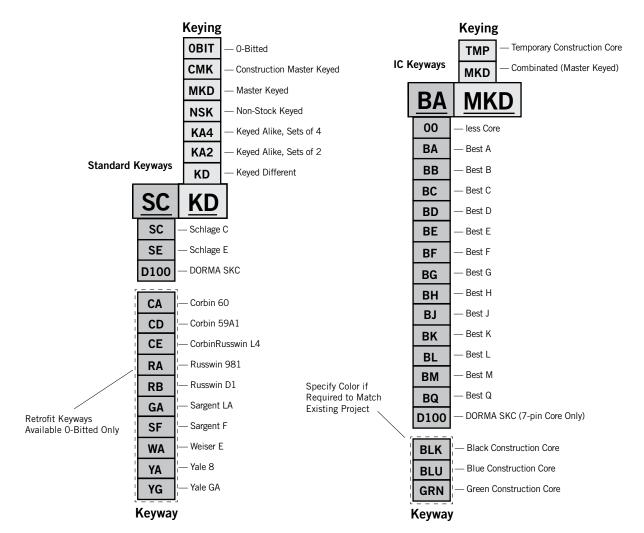
LS Lever



# HOW TO ORDER J300 SERIES LOCKS



# HOW TO ORDER KEYWAYS





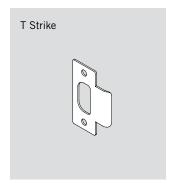


Function	Series	Outside/Inside	Description
Entry Single Cylinder	J310	F95	<ul> <li>Latch bolt operated by trim either side.</li> <li>Dead bolt operated by key outside or turn inside.</li> <li>Dead bolt and latch bolt retracted simultaneously by trim inside.</li> </ul>
Entry Double Cylinder	J353	F97	<ul> <li>Deadlocking latch bolt operated by trim either side, except when outside trim locked by turn button inside.</li> <li>When outside trim locked, deadlocking latch bolt operated by key outside.</li> <li>Inside button must be turned to unlock outside trim.</li> <li>Dead bolt operated by key outside or turn inside.</li> <li>Dead bolt and latch bolt retracted simultaneously by trim inside.</li> <li>Closing door does not release turn button inside.</li> </ul>

# LOCK OPTIONS

### Strikes







www.dorma.com



DORMA USA, Inc. Dorma Drive, Drawer AC Reamstown, PA 17567 Tel: 800 523 8483 Fax: 800 274 9724 archdw@dorma-usa.com DORMA Canada 1680 Courtney Park Drive, Unit 13 Mississauga, Ontario L5T 1R4 Tel: 800 387 4938 Fax: 905 670 5850 sales@dormacanada.com

DORMA Mexico Calle Sur 110 no. 63, Col. Tolteca 01150 México, D.F. Tel: 5255 5272 6937 Fax: 5255 5272 6948 operacion@dorma.com.mx