TMP No. 08280394 | Page

FOR No.14 WOOD SCREWS USE 5/32" DRILL

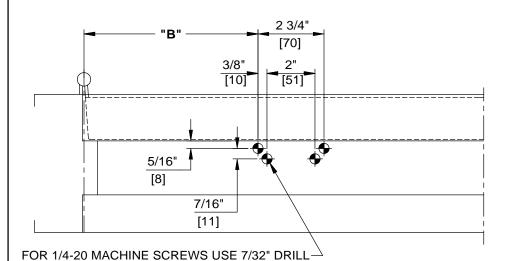
FOUR (4) HOLES IN FRAME FOR PA BRACKET

DPK FASTENERS DRILL 1/8" PILOT HOLE

1 of 1

Rev. 10/08

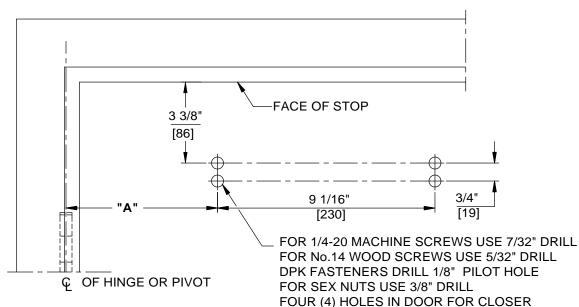
Always consult DORMA's web site for latest template at www.dorma-usa.com or call 1-800-523-8483.

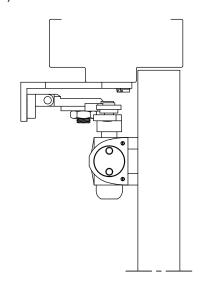


ANGLE OF OPENING	DIM. "A" CLOSER	DIM."B" BRACKET
0° TO 100°	<u>7-1/8</u>	9-1/4
	(181)	(335)
100° TO 130°	5-5/8	7-3/4
	(143)	(197)
OVER 130°	4-5/8	6-3/4
	(117)	(171)

NOTES:

- 1. DO NOT SCALE DRAWING.
- 2. DIMENSIONS ARE IN INCHES/(MM).
- OR PLASTIC FACED COMPOSITE TYPE FIRE DOORS, UNLESS AN ALTERNATIVE METHOD IS IDENTIFIED IN THE INDIVIDUAL DOOR MANUFACTURER'S LISTINGS.
- 5. MAX. OPENING IS 180°.
- 6. OPTIONAL DPK FASTENERS (DPK86) FOR STEEL DOOR & FRAME ONLY.

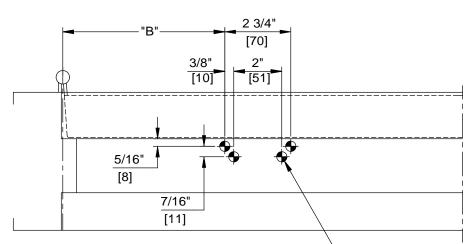




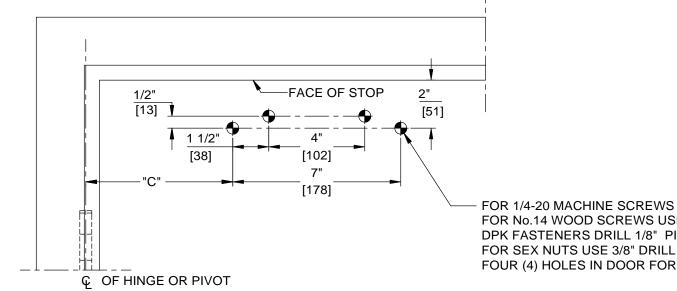
DOOR CLOSER MODELS: 7303 - 7305 FHP PARALLEL ARM INSTALLATION (PUSH SIDE MOUNT)



DORMA Architectural Hardware Reamstown, PA 17567



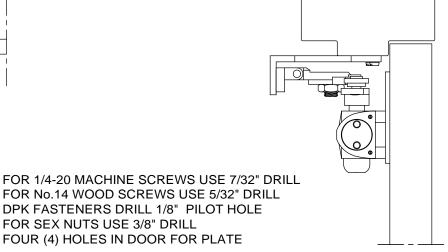
FOR 1/4-20 MACHINE SCREWS USE 7/32" DRILL-FOR No.14 WOOD SCREWS USE 5/32" DRILL DPK FASTENERS DRILL 1/8" PILOT HOLE FOUR (4) HOLES IN FRAME FOR PA BRACKET



ANGLE OF DOOR OPENING	DIM."B" BRACKET	DIM. "C" PLATE
0° TO 100°	9-1/4 (235)	<u>8-5/8</u> (219)
100° TO 130°	7-3/4 (197)	<u>7-1/8</u> (181)
OVER 130°	6-3/4 (171)	6-1/8 (155)

NOTES:

- 1. DO NOT SCALE DRAWING.
- 2. DIMENSIONS ARE IN INCHES/(MM).
- 3. LEFT HAND DOOR SHOWN.
- 4. CAUTION: SEX NUTS ARE REQUIRED FOR ATTACHMENT OF COMPONENTS TO UNREINFORCED DOORS AND TO WOOD OR PLASTIC FACED COMPOSITE TYPE FIRE DOORS, UNLESS AN ALTERNATIVE METHOD IS IDENTIFIED IN THE INDIVIDUAL DOOR MANUFACTURER'S LISTINGS.
- 5. MAX. OPENING IS 180°.
- OPTIONAL DPK FASTENERS (DPK86) FOR STEEL DOOR & FRAME ONLY.



DOOR CLOSER MODELS: 7303 - 7305 FHP PARALLEL ARM INSTALLATION (PUSH SIDE MOUNT) WITH PLATES DP73, DP86



DORMA Architectural Hardware Reamstown, PA 17567