



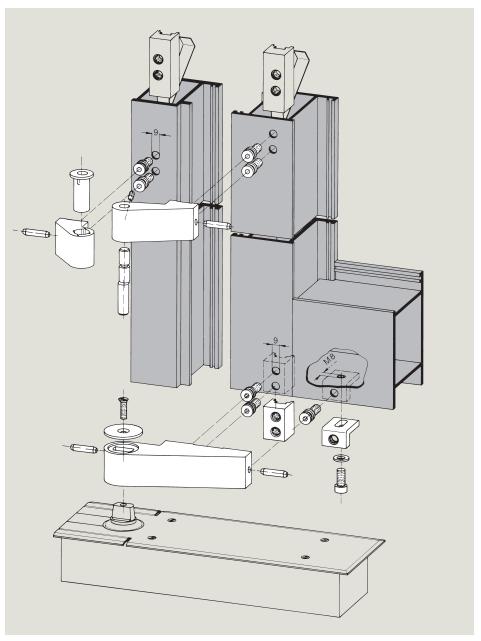
# BTS Accessories

Floor Spring Accessories

## For single action aluminium doors

#### Aluminium door straps

- For flush-closing single action aluminium doors of various types
- Door width up to 1200 mm, door weight up to 120 kg
- · Non-handed
- Easy to fix no milling or routing necessary, only 4 holes to drill
- Fast and simple installation with lock-pin arrangement
- Robust and secure installation with backplates and reinforcing angle bracket on door strap
- Steel insert press-fitted in aluminium door strap gives close tolerance connection to spindle.



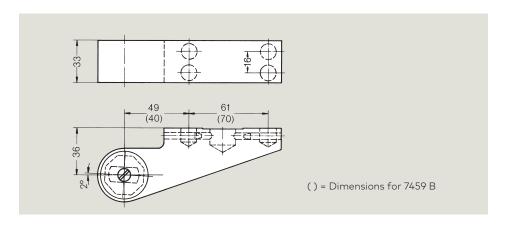
Typical installation: dormakaba aluminium hinge, 36 mm, and dormakaba aluminium door strap with BTS floor spring (or alternatively dormakaba pivot bearing).

#### Aluminium door strap

Art. No. 7459 Silver (EV 1, Euras C-0): Order No. 45010409 Special colours on request.

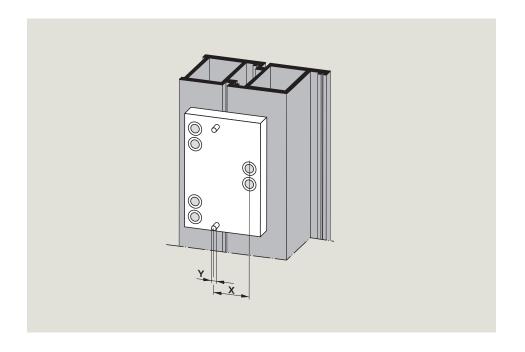
#### Aluminium door strap

Art. No. 7459 B Silver (EV 1, Euras C-0): Order No. 45010482 Special colours on request.



#### Drill jig for aluminium hinges

For standard hinges (9 mm dia.), for IK (insulated construction) hinges (11 mm dia.) and also for 2 and 3-part hinges; indicate dimensions x and y or the profile.

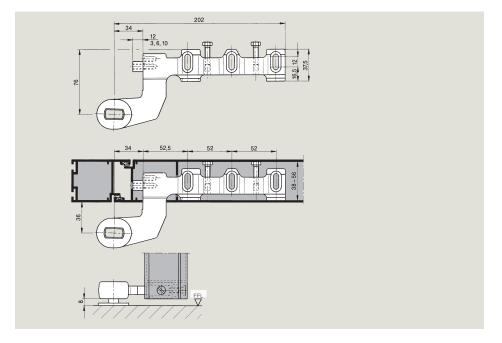


#### Door strap

Art. No. 7456/1 Drop forged steel; adjustable to various profile systems, non-handed. Order No. 45010006

#### Cover caps

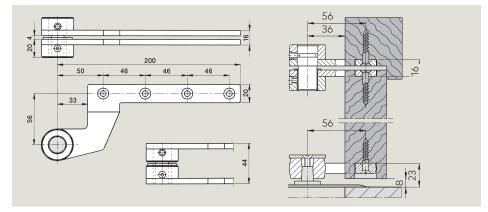
See pages 4 and 5, Art. No. 7481 and 7482.



## For single action timber doors (flush-closing)

#### Top centres

Art. No. 7411 K/56 Zinc-plated steel; with eccentric pin and bush for adjustment after hanging the door; non-handed. Order No. 45300016

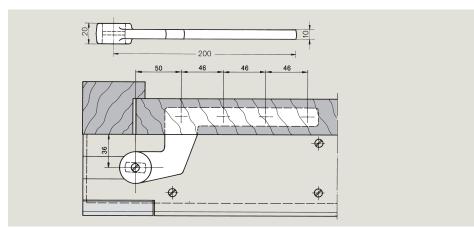


#### Door strap

Art. No. 7411/56 Drop forged steel, zinc-plated. Order No. 45010003

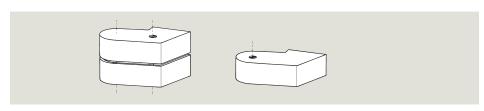
#### Top washer for door strap

Art. No. 7432 Stainless steel Order No. 45090030



#### Cover caps

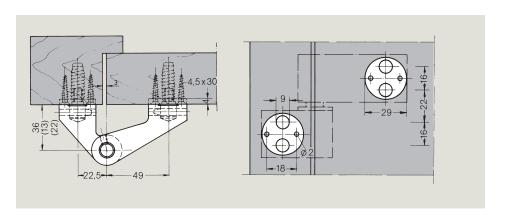
For top centres and door strap



Order No. for cover caps				
for top centres, two parts	for door strap, single			
	LH (ISO 6)	RH (ISO 5)		
45500301	45055300	45051300		
45500401	45055400	45051400		
	for top centres, two parts 45500301	for top centres, two parts for door s LH (ISO 6) 45500301 45055300		

## LM pivot hinges with fixing for non-rebated timber doors

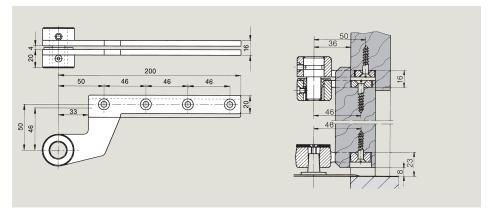
Offset in mm Art. No.	ArtNr.			
36 A-36.10	A-36.10			
22 A-22.10	A-22.10			
13 A-13.10	A-13.10			



## For single action timber doors (rebated)

#### Top centres

Art. No. 7411 K/46 Zinc-plated steel; with eccentric pin and bush for adjustment after hanging the door; handed. LH (ISO 6) door Order No. 45305015 RH (ISO 5) door Order No. 45301015

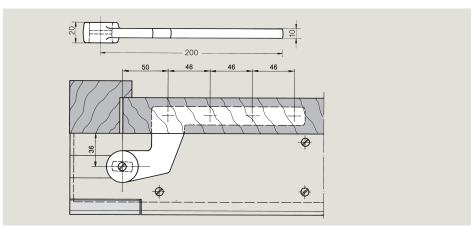


#### Door strap

Art. No. 7411/46 Drop forged steel, zinc-plated. Order No. 45010000

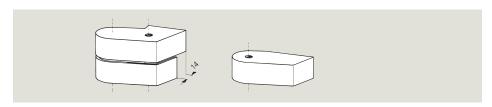
#### Top washer for door strap

Art. No. 7432 Stainless steel Order No. 45090030



#### Cover caps

For top centres and door strap

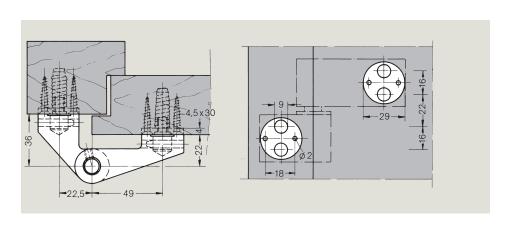


Туре	Order No. for cover caps					
	for top centres, two parts		for door strap, single			
	LH (ISO 6)	RH (ISO 5)	LH (ISO 6)	RH (ISO 5)		
Die cast aluminium	45505400	45501400	45055401	45051401		
Art. No. 7484/7482						
Silver (EV 1, Euras C-0)						

LM pivot hinges with fixing for over-rebated timber doors

## Drill jig for flush closing and over-rebated doors

Dimension x = 50.5 mm, Dimension y = 3.0 mm

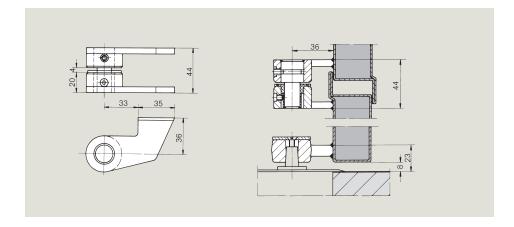


## For single action steel doors

#### Weld-on accessories

#### Top centres

Art. No. 7431 K Steel, primed; with eccentric pin and bush for adjustment after hanging the door; non-handed. Order No. 45300012



#### Door strap

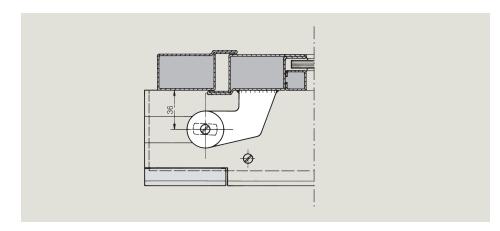
Art. No. 7431 Drop forged steel, primed Order No. 4501000

#### Top washer for door strap

Art. No. 7432 Stainless steel Order No. 45090030

#### Cover caps

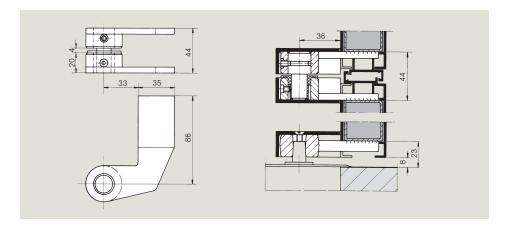
see pages 4 and 5



#### Weld-on accessories

#### Top centres

Art. No. 7441 K Steel, primed; with eccentric pin and bush for adjustment after the door is hung; non-handed. Order No. 45300014



#### Door strap

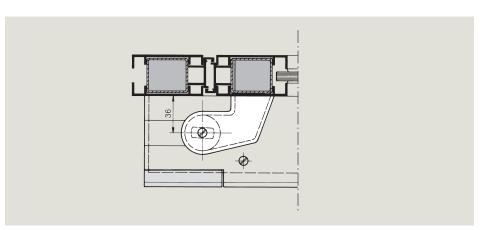
Art. No. 7441 Drop forged steel, primed Order No. 45010007

#### Top washer for door strap

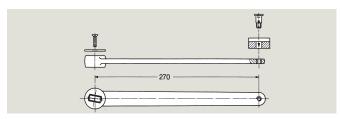
Art. No. 7432 Stainless steel Order No. 45090030

#### Cover caps

see pages 4 and 5



## For butt hung doors



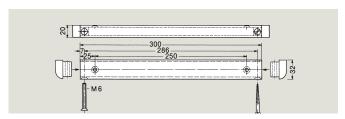
Swing lever Art. No. 7451 N

Drop forged steel, including top washer 7432.

Order No. 45090070

#### **Example installations**

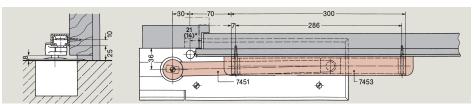
( )\* = Offset for non-rebated doors

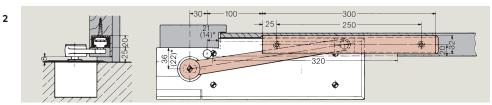


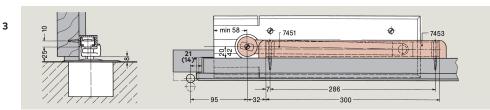
Guide housing Art. No. 7453 N

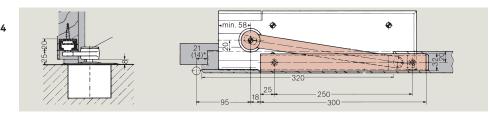
Aluminium, anodised, silver (EV 1, Euras C-0).

Order No. 45090053









Max. opening angle, backcheck activation angle and hold-open angle

Hold-open for BTS 80, and backcheck for BTS 75 and BTS 80 in °     1     78     78     78       3     60     60       4     52     52       Hold-open for BTS 75 in ° for following settings in °     1     105     95     100       2     90     90     90     90     90       3     105     83     85     87     90     86     90     92     95       120     102     105     107     112     108     111     115     120       4     105     73     75     77     79     76     78     80     83						Doc	or thick	ness in	mm		
Door opening* in °, max.       1       100       100       100         3       125       116       108       102       114       105       98       92         4       135       137       140       140       132       135       135       120         Hold-open for BTS 80, and backcheck for BTS 75 and BTS 80 in °       1       78       78       85       80       80       80       80       80       80       80       80       80       83       85       87       90       86       90				Ov	er-reb	ated d	oor	FI	ush clo	sing do	or
2   10   10   11   10   98   92		Inst	allation	39	50	60	70	39	50	60	70
3	Door opening* in °, max.	1	100			100					
Hold-open for BTS 80, and backcheck for BTS 75 and BTS 80 in °     1     78     78     78       3     60     60       4     52     52       Hold-open for BTS 75 in ° for following settings in °     1     105     95     100       2     90     90     90     90     90       3     105     83     85     87     90     86     90     92     95       120     102     105     107     112     108     111     115     120       4     105     73     75     77     79     76     78     80     83		2		100			100				
Hold-open for BTS 80, and backcheck for BTS 75 and BTS 80 in °  2 85 85 85 60 60 60 60 60 60 60 60 60 60 60 60 60		3		125	116	108	102	114	105	98	92
2     85     85       3     60     60       4     52     52       Hold-open for BTS 75 in ° for following settings in °     1     105     95     100       2     90     90     90     90       3     105     83     85     87     90     86     90     92     95       120     102     105     107     112     108     111     115     120       4     105     73     75     77     79     76     78     80     83		4		135	137	140	140	132	135	135	120
2   85   85   85   85   86   100	and backcheck for BTS 75	1		78			78				
The distribution of the second color of the		2		85			85				
Hold-open for BTS 75 in ° for following settings in °	and bis 60 in	3		60			60				
for following settings in °         2         90         90         90         86         90         92         95           105         83         85         87         90         86         90         92         95           120         102         105         107         112         108         111         115         120           4         105         73         75         77         79         76         78         80         83		4		52			52				
3     105     83     85     87     90     86     90     92     95       120     102     105     107     112     108     111     115     120       4     105     73     75     77     79     76     78     80     83	•	1	105	95			100				
120     102     105     107     112     108     111     115     120       4     105     73     75     77     79     76     78     80     83	for following settings in °	2	90	90			90				
<b>4</b> 105 73 75 77 79 76 78 80 83		3	105	83	85	87	90	86	90	92	95
			120	102	105	107	112	108	111	115	120
		4	105	73	75	77	79	76	78	80	83
120 90 93 95 98 95 100 102 105			120	90	93	95	98	95	100	102	105

\* Set door stop at maximum door opening. Owing to the differing pivot points of the floor spring and hinges, the backcheck is activated earlier, i.e. at an opening angle less than 85°.

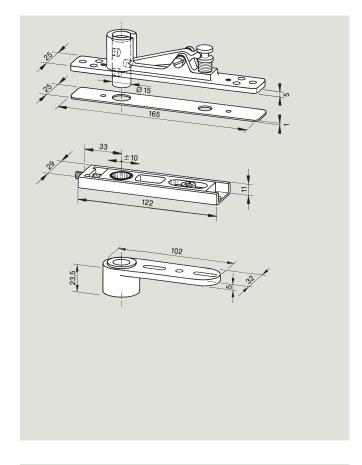
This type of installation reduces the floor spring's power. To minimise this effect, make sure that the door is correctly hung and freerunning on its hinges.

Detailed installation drawing available on request.

### For Double Action Steel, Aluminium and Timber Doors

## Adjustable top centres (zinc die-cast)

comprising an frame portion with adjustable pin for deep profiles up to max. 20 mm, and door portion with needle bearing (8067 with plastics bearing). For deeper profiles, the top centre assembly can be supplied with pins extended by 10 mm.



Frame portion 8062/8067 Order No. 46020031

Cover plate 8064 Order No. 46020044

Door portion 8062 Order No. 46020033

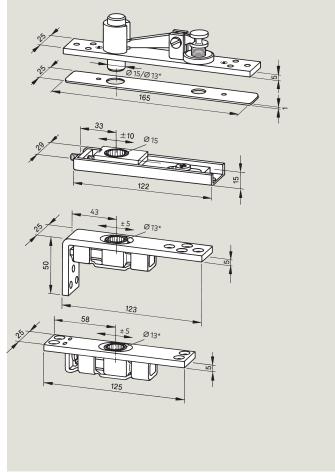
Door portion 8067 Order No. 46020011

#### Top centres complete

(Frame- and door portion) 8062 Order No.46300003 8067 Order No.46300005

## Adjustable top centres

comprising an frame portion with adjustable pin for deep profiles up to max. 16 mm, and door portion with needle bearing. For deeper profiles, the top centre assembly can be supplied with pins extended by 10 mm.



Frame portion 8066 Order No. 46020036 Frame portion 7461\* Order No. 46020050

Cover plate 8064 Order No. 46020044

Door portion 8066 Order No. 46020047

Door portion 7461 A\* Order No. 46020048

Door portion 7463 B\* Order No. 46020049

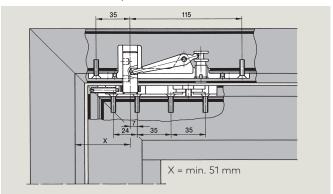
#### Top centres complete

(Frame- and door portion) 8066 Order No. 46300006

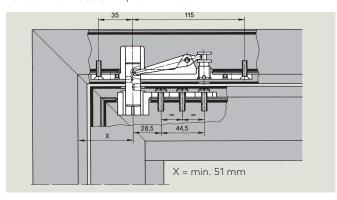
\* For door portions 7461 A and 7463 B, use frame portion 7461 with 13 mm dia. pin.

#### Typical installations

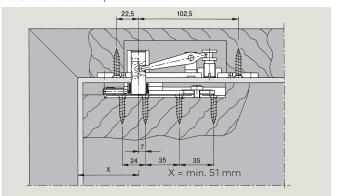
For aluminium doors Top centre 8062



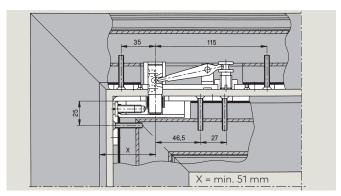
For aluminium doors Top centre 8067



For timber doors Top centre 8066

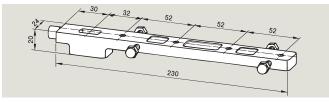


For steel doors Top centre 7461

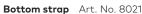


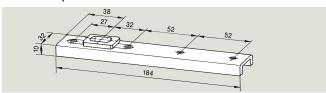
#### Bottom straps

Universal bottom strap Art. No. 7422



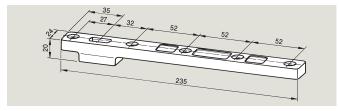
Drop forged steel, zinc-plated; adjustable to various frame profiles. Order No. 46010002



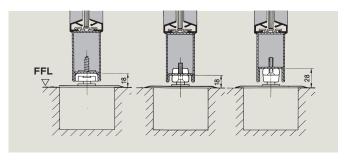


Zinc-plated steel; for door weights up to 100 kg. Order No. 45010410

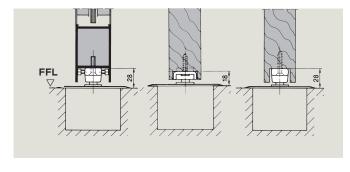
**Bottom strap** Art. No. 7421



Drop forged steel, zinc-plated for door weights up to 300 kg. Order No. 46010001



Bottom strap
8021
Bottom strap
7421
With milled hole
Bottom strap
7421
surface fixed



Bottom strap Bottom strap Bottom strap 7422 8021 7421

## **Pivot bearings**

#### Floor pivot beairng

Art. No. 7471 K with thrust roller bearing, load capacity max. 200 kg.

Order No. 45070001

Order No. 45070002

Art. No. 7471 AX with angular contact roller bearing, load capacity max. 300 kg.

## Cover plate

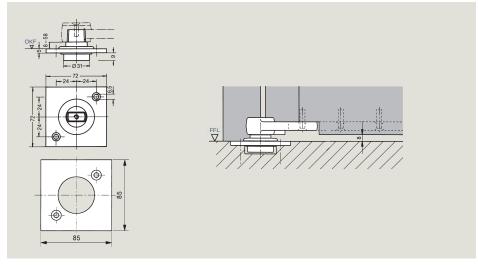
Art.-No. 7470 85x85 mm for 7471 K/AX Order No. 21262401140

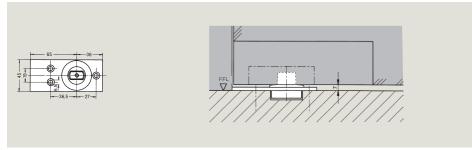
Art.-Nr. 7475 AX with angular contact roller bearing, load capacity max. 300 kg. Order No. 45070003

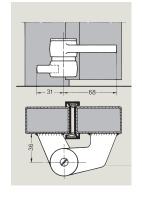
Also available in stainless steel. Art. No 8560 GE Order No. 65540059

#### Weld-on pivot bearing

Art. No. 7474 K with thrust roller bearing, load capacity max. 200 kg, and welded-on reinforcing plate. LH (ISO 6) door: Order No. 45075007 RH (ISO 5) door: Order No. 45071007





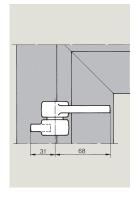


#### Weld-on hinge

Art. No. 7472 M

Used as intermediate pivot and upper hinge; with eccentric pin and bush for adjustment after hanging the door; non-handed bearing can be inserted from either side.

Order No. 45900008



#### Weld-on pivot bearing

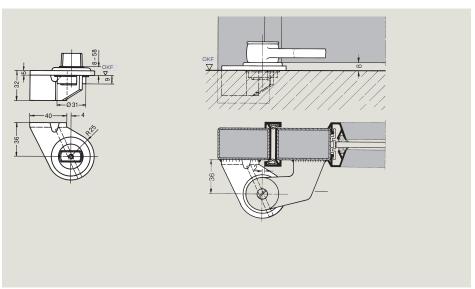
Art. No. 7474 K

with thrust roller bearing, load capacity max. 200 kg, and welded-on reinforcing plate.

LH (ISO 6) door: Order No. 45075007

RH (ISO 5) door: Order No. 45071007

AX model available on request (300 kg capacity).



#### Screw-on pivot bearing

Art. No. 7473 K

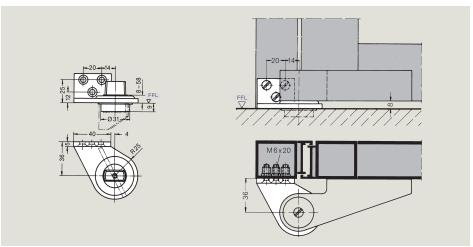
with thrust roller bearing, load capacity max. 200 kg.

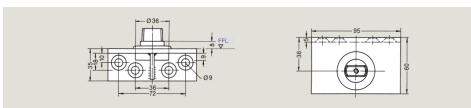
Suitable for timber, steel and aluminium doors.

LH (ISO 6) door: Order No. 45075005

RH (ISO 5) door: Order No. 45071005

Art. No. 7476 AX with angular-contact roller bearing, load capacity max. 300 kg. Order No. 45070012





#### Spindle inserts, zinc-plated, for BTS floor springs

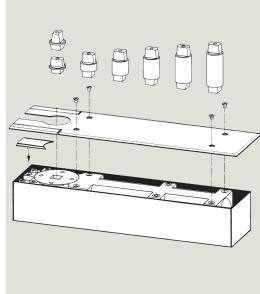
Length in mm	Order No.
Standard	45200401
+ 5,0	45200402
+ 7,5	45200403
+ 10,0	45200404
+ 12,5	45200419
+ 15,0	45200405
+ 20,0	45200406
+ 25,0	45200407
+ 28,0	45200414
+ 30,0	45200408
+ 35,0	45200409
+ 40,0	45200410
+ 45,0	45200411
+ 50,0	45200412

Closer and bottom strap must be installed per fixing instructions for door clearances shown to be valid. Closers with extended spindle inserts are used with thresh-olds, carpeted floors, terazzo pans or in cases where more clearance between door and floor is required. Surface finish: Zinc plated.

Note

#### Calculating the necessary length of spindle extension Extension = X - Floor clearance (normally 8 mm)

zCollar height Z of the extended spindle inserts = Spindle extension length + 3 mm (collar height of the standard spindle insert)



	Order No.
Sealing compound 2300	
0,5 kg	45090086

Cement boxes for floor springs	
BTS 80	45090056
BTS 75V	45090054
61701xxx	
BTS 75V	45090055
61801xxx	
BTS 84	1418700000

#### dormakaba UK & Ireland

E: info.gb@dormakaba.com

Wilbury Way, Hitchin Hertfordshire SG4 OAB

T: +44(0)1462 477600 F: +44(0)1462 477601

Lower Moor Way
Tiverton, Devon
EX16 6SS
T: +44(0)870 000 5625
F: +44(0)870 000 5397