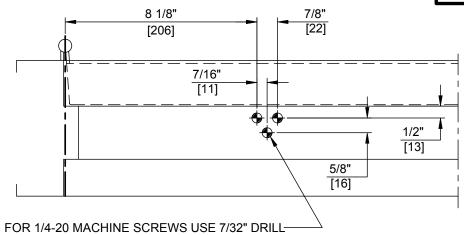
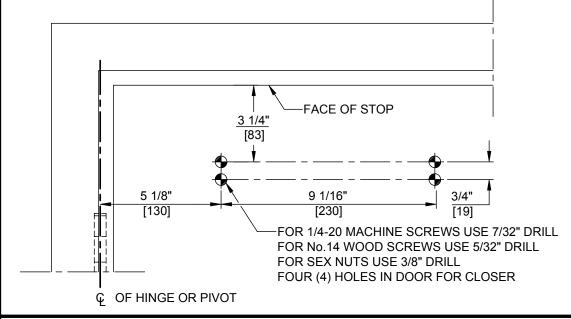
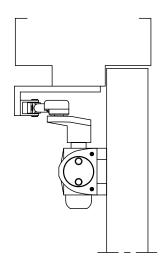
No. REVISIONS DATE



NOTES:

- 1. DO NOT SCALE DRAWING.
- 2. DIMENSIONS ARE IN INCHES/(MM).
- 3. LEFT HAND DOOR SHOWN.
- 4. CAUTION: SEX NUTS ARE REQUIRED FOR ATTACHMENT OF COMPONENTS TO UNREINFORCED DOORS AND TO WOOD OR PLASTIC FACED COMPOSITE TYPE FIRE DOORS, UNLESS AN ALTERNATIVE METHOD IS IDENTIFIED IN THE INDIVIDUAL DOOR MANUFACTURER'S LISTINGS.
- 5. MAX. OPENING IS 180°.



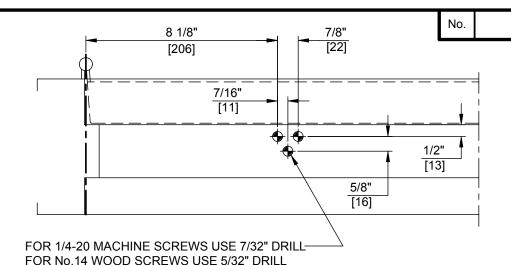


DOOR CLOSER MODELS: 7302 - 7305 ARP x MJ PARALLEL ARM INSTALLATION (PUSH SIDE MOUNT)

FOR No.14 WOOD SCREWS USE 5/32" DRILL THREE (3) HOLES IN SOFFIT FOR BRACKET



DORMA Architectural Hardware REAMSTOWN, PENNSYLVANIA 17567 TEMPLATE No. 7300-59

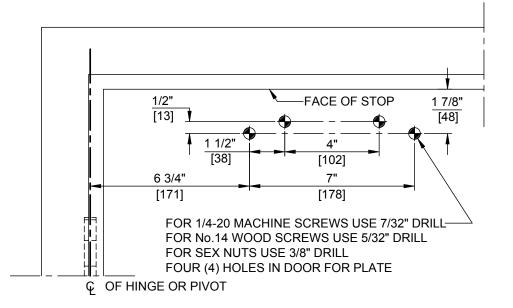


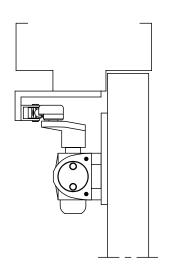
NOTES:

- 1. DO NOT SCALE DRAWING.
- 2. DIMENSIONS ARE IN INCHES/(MM).

REVISIONS

- 3. LEFT HAND DOOR SHOWN.
- 4. CAUTION: SEX NUTS ARE REQUIRED FOR ATTACHMENT OF COMPONENTS TO UNREINFORCED DOORS AND TO WOOD OR PLASTIC FACED COMPOSITE TYPE FIRE DOORS, UNLESS AN ALTERNATIVE METHOD IS IDENTIFIED IN THE INDIVIDUAL DOOR MANUFACTURER'S LISTINGS.
- 5. MAX. OPENING IS 180°.





DOOR CLOSER MODELS: 7302 - 7306 ARP x MJ PARALLEL ARM INSTALLATION (PUSH SIDE MOUNT) WITH PLATES DP73, DP86, DP86FC

THREE (3) HOLES IN SOFFIT FOR BRACKET



DORMA Architectural Hardware REAMSTOWN, PENNSYLVANIA 17567 TEMPLATE No. 7300-60

DATE