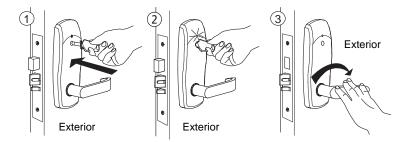


InSync® M Lock Usage Instructions

Unit Configuration

Unlocking your door from the outside

- Fully insert your RFID key into the lock port.
- 2. Wait until the GREEN light flashes once.
- Rotate the lever downward to retract the latch bolt and the dead bolt to open the door.



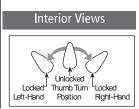
Locking and unlocking the door from the inside

To lock the door from the inside, rotate the thumb turn to a position halfway between vertical and horizontal.

To unlock the door from the inside, rotate the lever downward or return the thumb turn to a vertical position.



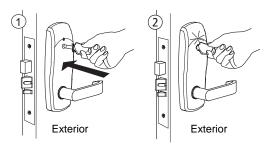




Note: The thumb turn in a vertical position does not always indicate that the door is unlocked; it could be locked from the outside in this condition.

Locking your door from the outside

- 1. Pull the door shut and insert the key into the lock port.
- 2. Wait unit the RED light flashes once.



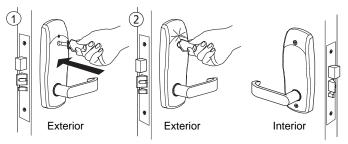
All information contained herein, including but not limited to product pricing and other intellectual property, is confidential and intended for the sole use of the addressee(s) so named. Any misuse of this confidential information contained herein may result in legal action by Computerized Security Systems dba SAFLOK and its parent company.

© SAFLOK™ WL 5/7/2008

Suite Configuration

InSync M locks for suite configuration have no thumb turn. Suite locks cannot be left unlocked.

- 1. Fully insert your RFID key into the lock port.
- 2. Wait until the GREEN light flashes once.
- Rotate the lever downward to retract the latch bolt and the dead bolt to open the door.



Frequently Asked Questions

1. How does my new InSync M lock work?
Your InSync M lock communicates unique and encrypted access codes to the lock via radio frequency (RF) signals.



- 2. What do I need to operate my lock? To operate your lock, you will need an RFID key.
- 3. What kind of information is contained in my RFID key that enables it to operate the lock? The barrel of each RFID key is encoded with a unique, encrypted access code.
- 4. What does it mean if the GREEN light flashes once and this is followed by six RED flashes? This sequence signals that the battery is low. Please report this to management to avoid a potential lockout.

Note: Please report any other light signals to management to avoid a potential lockout.



USA-Canada Phone: **877.272.3565**

Europe · Middle East · Africa Phone: 33.1.30.13.04.04

Asia

Phone: 86.10.5861.3561

Manufactured under one or more of the following patents: U.S.: 4,177,657; 4,411,144; 4,534,194; 4,890,870; 5,198,643; 5,477,041; 5,820,177; 5,986,564; 7,051,561; D494,841; D501,131 D512,899; D519,021; D531,629; D533,009; D533,047; D533,763; D535,629 CANADA: 1,252,854; 1,298,902 U.K. 2,010,375 Other U.S. and foreign patents pending

SAFLOK reserves the right to modify the characteristics and features of all products in this publication. ©2008 SAFLOK, all rights reserved.