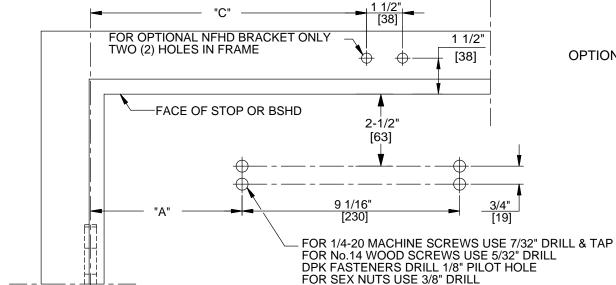


*IMPORTANT: CHOOSE APPROPRIATE HOLE LOCATION FOR SPACER BLOCK, IN ACCORDANCE WITH FRAME WIDTH. ONE (1) HOLE IN FRAME FOR SPACER BLOCK.



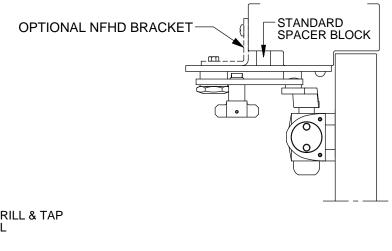
FOUR (4) HOLES IN DOOR FOR CLOSER

ANGLE OF OPENING HOLD OPEN	DIM. "A" CLOSER	DIM. "B" SOFFIT PLATE	DIM. "C" (NFHD) BRACKET OPTIONAL
TO 100°	7-3/4	10-1/8	<u>11</u>
H.O. 90°	(197)	(257)	(279)
TO 180°	4-1/4	6-1/2	7-3/8
H.O. 125°	(108)	(165)	(171)

NOTES:

- 1. DO NOT SCALE DRAWING.
- 2. DIMENSIONS ARE IN INCHES/(MM).
- 3. LEFT HAND DOOR SHOWN.
- 4. CAUTION: SEX NUTS ARE REQUIRED FOR ATTACHMENT OF COMPONENTS TO UNREINFORCED DOORS AND TO WOOD OR PLASTIC FACED COMPOSITE TYPE FIRE DOORS, UNLESS AN ALTERNATIVE METHOD IS IDENTIFIED IN THE INDIVIDUAL DOOR MANUFACTURER'S LISTINGS.
- 5. FOR FRAME WIDTHS 4-1/2" AND LESS USE OPTIONAL (NFHD) BRACKET.
 6. MINIMUM DOOR WIDTH 26".

- 7. TEMPLATE BASED ON 4-1/2" x 4-1/2" BUTT HINGES.
 8. OPTIONAL DPK FASTENERS (DPK86) FOR STEEL DOOR & FRAME ONLY.

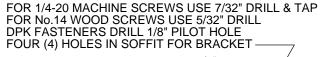


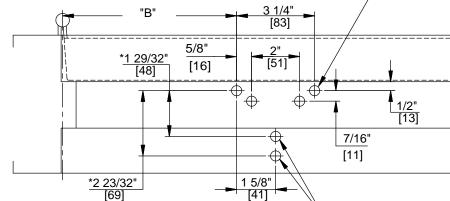
DOOR CLOSER MODELS: 7302 - 7305 SPA, SPAT, SPAK SUPER PARALLEL ARM INSTALLATION (PUSH SIDE MOUNT) WITH STANDARD SPACER BLOCK OPTIONAL NFHD BRACKET AND BSHD BLADE STOP SPACER BLOCK

OF HINGE OR PIVOT



DORMA Door Controls Reamstown, PA 17567





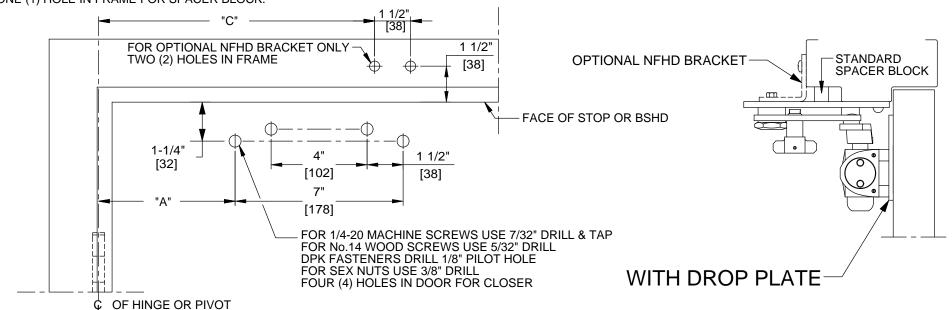
*IMPORTANT: CHOOSE APPROPRIATE HOLE LOCATION FOR SPACER BLOCK, IN ACCORDANCE WITH FRAME WIDTH. ONE (1) HOLE IN FRAME FOR SPACER BLOCK.

ANGLE OF OPENING HOLD OPEN	DIM. "A" PLATE	DIM. "B" SOFFIT PLATE	DIM. "C" (NFHD) BRACKET OPTIONAL
TO 100°	9-3/8	10-1/8	<u>11</u>
H.O. 90°	(238)	(257)	(279)
TO 180°	5-3/4	6-1/2	7-3/8
H.O. 123°	(146)	(165)	(187)

NOTES:

- 1. DO NOT SCALE DRAWING.
- 2. DIMENSIONS ARE IN INCHES/(MM).
- 3. LEFT HAND DOOR SHOWN.
- 4. CAUTION: SEX NUTS ARE REQUIRED FOR ATTACHMENT OF COMPONENTS TO UNREINFORCED DOORS AND TO WOOD OR PLASTIC FACED COMPOSITE TYPE FIRE DOORS, UNLESS AN ALTERNATIVE METHOD IS IDENTIFIED IN THE INDIVIDUAL DOOR MANUFACTURER'S LISTINGS.
- 5. FOR FRAME WIDTHS 4-1/2" AND LESS USE OPTIONAL (NFHD) BRACKET.

- 6. MINIMUM DOOR WIDTH 26".
 7. TEMPLATE BASED ON 4-1/2" x 4-1/2" BUTT HINGES.
 8. OPTIONAL DPK FASTENERS (DPK86) FOR STEEL DOOR & FRAME ONLY.



DOOR CLOSER MODELS: 7302 - 7305 SPA, SPAT, SPAK SUPER PARALLEL ARM INSTALLATION (PUSH SIDE MOUNT) WITH PLATES DP73, DP86, DP86FC AND STANDARD SPACER BLOCK OPTIONAL NFHD BRACKET AND BSHD BLADE STOP SPACER BLOCK



DORMA Door Controls Reamstown, PA 17567